





Dear ROCO model railway fans,

what gives model railway fans both young and old the biggest thrill? The steam locomotive! Despite the digitalisation, it exudes a special charm from days gone by. Reason enough to release special versions of two real classics. On the one hand, the 18 201 express steam locomotive has been technically refurbished and is now available in an elaborate version never seen before: A coal locomotive with many special details. On the other hand, we took inspiration from neighbouring countries: Hardly any steam locomotive was asked for by PKP fans as much as the Ty2 was. ROCO is now making this wish come true and releasing the striking locomotive with all its typical features as well as a technical update.

However, when a steam locomotive was cancelled, it was often replaced by an electric locomotive. One such successor, which shaped the image of the railway in West and East Germany for many decades, is the class E 44 or later class 144. This model also has a long history in the ROCO range. We are now re-releasing this popular locomotive with a largely new design.

Steam locomotives were also gradually replaced in the Czech Republic. One machine that was put into service there in large numbers was the E 469.1. Of course, no wishes go unfulfilled thanks to the delicate application and the model is in no way inferior to the previous Czech models.

A night train, the Nightjet, will be released this year, and it is bound to cause a sensation both as a prototype and as a model. The development of the RABe 502 is also very far along and we are proud to show off the first details in this catalogue.

But because the most beautiful locomotive models also include delicate yet reliable carriages, there will be a whole series of new products in this range in 2024. For fans of the railway company of the German Democratic Republic, accurate city express coaches based on the Halberstädter coaches will be available, and modern railway fans will also not be left empty-handed. The DB AG double-decker coaches will roll onto the H0 rails with a new design, and because combined transport is a real winner both in the prototype version and in the model, the T5 generation of pocket wagons will appear in the latest model.

But since words alone are not enough to describe our new products, we don't want to give too much away at this point. Take a journey through the 2024 models and check out what we have in store for you!

We hope you enjoy it!

Your ROCO team

Contents

H0 Steam locomotives	 5
H0 Electric locomotives	 36
H0 Diesel locomotives	 119
H0 Start sets	 149
H0 Train compositions	 154
H0 Passenger coaches	 156
H0 Goods wagons	 183
H0e	 209
Where do I find what?	 216
Imprint	 218



More than 100,000 models sold since 2017 – the Vectron of ROCO is a real success!

For this we say THANK YOU to all fans and collectors!



4 www.roco.cc




Steam locomotive 638.2692











Photomontage

With almost 4,000 units produced, the Prussian P 8, later classified as class 38, went down in history as one of the largest steam locomotives of all time in terms of number. After the turmoil resulting from the two World Wars, they were used by almost all European railway administrations. Ultimately five locomotives remained in Austria and formed ÖBB class 638.

- ▶ Boiler without smoke deflectors
- ▶ Prototypical smokebox door
- ▶ Coal box attachment with wooden elevation
- ▶ With switchable driver's cab and engine lighting in digital mode

Q3/2024				
71393	DC		2/2	
71394	DCC	4	2/2	•
79394	AC	4)	2/2	



4 piece set: Branch line train

Bih













- ▶ Suitable for steam locomotive class 638, items 71393, 71394, 79394
- ▶ Sliding doors of the baggage car can be mounted in three different positions as desired



Steam locomotive 26.084









Photomontage

The class 52 locomotives of the railway company of the German State Railway (DRG 1937–1949) remaining in Belgium after the war were redesignated the class 26. These were the locomotives which were built in 1945 by Belgian locomotive factories and which were delivered shortly after the end of the war. The class 26 comprised the locomotives 26.001 to 26.100.

- ▶ For the first time with PluX16 interface
- ▶ With finely-spoked wheels made from metal
- ▶ Driving and coupling rods made from fine cast metal
- **▶** With authorisation of NMBS Train World

Q4/2024			
70043	DC	7/2 ←—→	f 10
70044	DCC 🜓	7/2 ←—→	<u>f</u> 11
78044	AC 🜓	7/2 ←—→	<u>f</u> 11

8 www.roco.cc



Edition







Photomontage

As of January 1st, 1919, the newly-founded railway administration CSD had 24 locomotives of the class 310 in their fleet which were located within the national territory of Czechoslovakia after the war ended. The Reparations Commission formed over the course of 1919 issued CSD with another eleven class 310s. In accordance with the CSD designation system, these locomotives were given the new class designation 375.0. These almost-new locomotives were deployed in superior fast train transport on all the main lines.

- ▶ NEM finescale metal spoked wheels on the steam locomotive chassis
- ▶ Tender wheelsets feature greater wheel flange heights
- ▶ Suitable for the passenger coaches, items 6200036, 6200037

Q1/2024					
7100005	DC		5/2	•—•	<u></u> 10
7110005	DCC	4	5/2	←	<u>f</u> 11

10 www.roco.cc

3 piece set 1: Express train coaches



Ep	III-IV
	758
	700
不	6452
п∿н	6560
υ—μ	0300





Valid for all models on this page:

➤ Suitable for the steam locomotive class 375.0, items 7100005, 7110005

Q2/2024 6200036

2 piece set 2: Express train coaches











Steam locomotive T3



Ep	I
 	101
::::::	PluX16
STIFE	R2
0 0	LED





From 1882 to 1910, approximately 1,550 tender locomotives of the type T3 in different designs were supplied to the Prussian State Railway (K.P.E.V.) and other state railways. As the type Cn2, this locomotive had a friction load of 36 t in its M III-4p design, and was able to reach a maximum speed of 40 km/h with an output of 300 PSi.

Q2/2024			
70035	DC		3/0
70036	DCC	1	3/0

4 piece set: Goods train









- ▶ All wagons with delicately crafted spoked wheels
- ▶ Suitable for steam locomotive T3, items 70035, 70036

Q2/2024 6600073



— H

Steam locomotive 85 002











Photomontage

In total, only 10 models of this approximately 133 tonne tender locomotive were build for use on the so-called Höllentalbahn. The class 85 locomotives were therefore the heaviest tender locomotives used in Germany. Due to their traction force, these beefy looking tender locomotives were soon being operated on mountain lines. The photographic paint is an unique paint applied by locomotive factories on special locomotives to achieve a better quality of photographs at that time. It consisted of washable (lime) paint and was only applied for photographic work.

- ▶ Photographic paint
- ▶ Finely detailed model with many separately attached plug-in parts
- ▶ Fine metal wheelsets

Q1/2024				
73110	DC		5/1	
73111	DCC	•	5/1	
79111	AC	•	5/1	I

DB

Steam locomotive 038 509-6



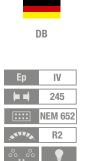


Photomontage

- ▶ Finely detailed model with many separately applied plug-in parts
- ▶ Design with riveted tender and "Witte" smoke deflectors
- ▶ With switchable driver's cab and engine lighting in digital mode

Q1/2024				
71379	DC		2/2	
71380	DCC	4	2/2	
79380	AC	4)	2/2	

Steam locomotive 023 038-3





Photomontage

The 023 class was a real universal genius. It transported regional, express and fast trains. Occasionally, they could even be seen in freight train service. These newly-built Federal Railway class 023 locomotives were even still in operation in epoch IV.

- ▶ Finely-detailed model with many separately attached parts
- ▶ Metal wheels with delicately crafted spokes

Q1/2024			
70251	DC	4/2	<u></u> 10
70252	DCC	4/2	<u></u> 11

www.roco.cc







Valid for all models on this page:

- ➤ Suitable for the steam locomotive class 038, items 71379, 71380, 79380
- ▶ Axles in the middle are laterally movable



2 piece set 2: Conversion coaches









Steam locomotive 051 494-3



DB

Ep	IV
 	265
::::::	PluX16
STIFE	R2
0000	LED



Photomontag

The class 50, probably the most important DB steam locomotive of the 1950/60s with many design variants, had proven itself in front of almost all types of trains on main and branch lines at that time. In the end, more than 60 major variants ensured that hardly any 50 version had a completely identical appearance to a sister locomotive. The freight locomotives, around 3,100 units of which were built from 1939 onwards, were considered sturdy, powerful, easy to maintain and extremely reliable.

- ▶ With cab tender
- ▶ Design with Witte smoke deflectors
- ▶ Finely-detailed metal wheelsets

Q4/2024				
7100010	DC		7/2	 £ 10
7110010	DCC	4	7/2	 <u>f</u> 11
7120010	AC	■	7/2	 <u>f</u> 11






update

The 18 201 of the former GDR State Railway holds a special position among the steam locomotives that have survived to this day. In many respects, it is a locomotive of the highest class. It is the largest Pacific in the world; with a driving wheel diameter of 2.30 m, no Pacific vehicle surpasses it. It can achieve its possible driving performance at any time without reaching the limits of the construction. With delivery year 1961, along with the class 01.5, it is also the last large steam locomotive designed for a German state railway — a spectacular conclusion to a long tradition.

However, it was not a completely new design. The first model was the tender locomotive express train 61 002, which was issued by Henschel in 1939 for the Berlin – Dresden express service with the Henschel-Wegmann train. When the DR needed a fast locomotive for coach tests (the GDR was responsible for the delivery of passenger coaches in Comecon), the decommissioned locomotive came to mind.

Under the leadership of Max Baumberg, the head of VES-M Halle, the 2'C3' h3 tender locomotive was turned into a 2'C1' h3 Pacific locomotive with a drag tender. Furthermore, parts of the high-pressure test locomotive H 25 024, which had already been dismantled by this time, and a new modified boiler of the class 22 with an extended smoke chamber and Giesl ejector were used as steam generator. The three-cylinder engine remained in use. In line with the intended use, the locomotive was equipped with a Riggenbach counter-pressure brake. A normal 2'2'T34 type was connected as a tender. At the request of Max Baumberg, the new high-speed steam locomotive was given running number 18 201. Fast travel meant up to 175 km/h, since this was the maximum speed for which the locomotive was certified. The work was carried out by the "Reichsbahnausbesserungswerk Meiningen" repair plant in Thuringia.

A lot of work was put into the exterior design of the locomotive, drawing inspiration from French (locomotive 232 U 1) and West German (10 series) models. Partial streamlining cowling of the locomotive and tender and its green paint job with white decorative stripes made it stand out from other German steam locomotives. The 18 201 was handed over to railway research and development department "Versuchs- und Entwicklungsstelle der Maschinenwirtschaft" (VES-M) Halle/Saale on 31 May 1961, where it became part of the fleet of test locomotives. In addition to the planned test runs, the 18 201, like the other VES-M locomotives, was at first often used in regular train service, but this was soon cut back due to major signs of wear.




18



Steam locomotive 18 201









Photomontage

- > Prototypical implementation of the design with coal firing
- ▶ Trim line with triple tip
- ▶ For the first time with PluX16 interface and LED lighting
- ▶ Fine metal wheelsets
- ▶ With switchable engine lighting in digital mode

Q4/2024					
7100006	DC		5/2	•—•	a 10
7110006	DCC	1	5/2	←	a 11
7120006	AC	•	5/2	•—•	<u></u> 11

Roco


In detail



Individually mounted valves on circulation line




Round lamp covers and double tread sleeves



Coal tender from the top



Elaborate replication of coal tender





Chimney without rim



Correct pipe routing in front of the driver's cab



Prototypical replication of the ash pan



Steam locomotive 64 1455-1



Photomontage

- ▶ Version with riveted water tanks
- ▶ Free-standing pipes on the boiler
- ▶ Trailing wheelset with disc wheels
- > Stationed at Railway Management Magdeburg, Salzwedel depot

Steam locomotive 52 8119-1



Q3/2024

DR

Ер	IV
 - -	265
::::::	PluX16
MALL	R2
0000	LED
Z21	Cab



Photomontage

- update
- ▶ For the first time with PluX16 interface
- Version with brown chassis since red paint was not always available in the GDR
- ▶ Fine metal wheelsets
- ▶ Stationed at Railway Management Halle, Engelsdorf depot

Q2/2024				
7100004	DC		7/2 ←→	₫ 10
7110004	DCC	•	7/2 ←→	<u>11</u>
7120004	AC	4	7/2 ←→	11





When the former GDR State Railway replaced most of the old passenger coaches in the 1970s with new and Reko passenger models, the last four-axle express train coaches with the standard design built between 1928 and 1932 were combined to create the traditional train of the railway company of the German Democratic Republic (Deutsche Reichsbahn).

The three 2nd class coaches and the associated baggage coach were used in regular train service in the Greifswald district until 1977. The combined 1st/2nd class coach was out of service in Dresden-Pieschen at this time. That means this trainset included the only DR express train coaches with a centre aisle and corridor connection that were still in service. This was the origin for the rolling stock known as the "Zwickau traditional train".

In as early as 1980, plans were in place for the four-axle traditional train to be housed in Zwickau. The aim of working group 3/75 "Eisenbahntradition" Zwickau founded in 1979, which focused on railway tradition, was to oversee other vehicles from the museum park in addition to the 50 849 freight train locomotive. Above all, the idea of using a historic wagon train for special trips took off, also meaning that no more passenger coaches would be required from the Zwickau plant. Space often seemed tight, which is why another 2nd class seating coach was added in 1982.

All express train coaches received a general overhaul in Delitzsch starting in 1984. The exterior of the coaches was largely restored to the condition at the time of delivery. New bellows, enamel plates with DRG inscription and the "Wendler" type air extractors on the coach roofs are just a few examples of this restoration process. All vehicles were fitted with roller bearing wheelsets and modern KE type air brakes. Many of the interior fittings were made more attractive and comfortable. All wall sections, doors and partition walls were covered with wooden panelling. In coach 50 50 28-14 864-9, the hard upholstered seats were replaced by the wooden slatted seats that were standard with delivery. Starting in 1986, a historic Mitropa dining coach, which was created from two vehicles, was also put into service.

In 1985, the railway's anniversary, a major step was taken to preserve museum vehicles with complete restoration of the traditional train. The members of the corporation at that time played a not inconsiderable role in making sure that the traditional train also received a great deal of attention outside the country's borders.

Steam locomotive 50 849



Ep	IV		
 	265		
:::::::	PluX16		
STIFE	R2		
0000	LED		





Photomontage

- ▶ Finely-detailed model with many separately attached plug-in parts
- ▶ Fine metal wheelsets
- ▶ Stationed at Railway Management Dresden, Glauchau depot

Q4/2024					
7100011	DC		7/2	•—•	₫ 10
7110011	DCC	4	7/2	•—•	g 11
7120011	AC	4	7/2		e 11

4 piece set 1: Traditional train "Zwickau"



Ер	IV
 - -	949
不	40420
不	6452
₽	40196
↔	6560





Q4/2024 6200056

▶ With different train route signs enclosed

3 piece set 2: Traditional train "Zwickau"



Ер	IV
 	752
不	6452
➾	6560







▶ With different train route signs enclosed

Photomontage

Steam locomotive 230 F 607





Ер	III
+	214
**********	PluX22
SALLY	R2
00,00	LED



Photomontage

Edition

In 1919, 162 locomotives were sent to France, of which 25 went to AL, 25 to EST, 75 to NORD, 17 to ETAT (as 230.943-959, all 1940s phased out except for the 943) and 20 to MIDI. In 1945, the SNCF received four more machines as the spoils of war.

- ▶ Design featuring short chimney
- ▶ Design with rivet tender and Wagner smoke deflectors
- ▶ With switchable driver's cab and engine lighting in digital mode

4 piece set: Passenger train













Photomontage

- ▶ Reproduction of an authentic Epoch III passenger train
- ▶ Baggage coach with moving sliding doors
- ► Suitable for steam locomotive 230F, items 71385, 71386, 79386



28

Steam locomotive series 999



Ep	III		
 	101		
:::::::	PluX10		



Photomontage

From 1882 to 1910, approximately 1,550 tender locomotives of the type T3 in different designs were supplied to the Prussian State Railway (K.P.E.V.) and other state railways. As the type Cn2, this locomotive had a friction load of 36 t in its M III-4p design, and was able to reach a maximum speed of 40 km/h with an output of 300 PSi.

Numerous other railways, both within Germany and abroad, from works railways to state railways, had these engines in their fleets. The little locomotives were also operated in Italy. There they were designated as series 999.



7110003

DCC





n:

This locomotive was originally procured by the German State Railway (DRG 1937–1949) in order to cater for the huge resupply requirements of the German Wehrmacht in the occupied eastern territories. Accordingly, these war locomotives were kept as simple as possible in terms of technology, so that large numbers could be produced within a short time at low cost and maintenance work conducted more efficiently. The class 52 was a therefore a mass-produced product: From 1942 onwards, over 7,000 vehicles were built.

Designed as a wartime locomotive with a service life of only a few years, the class 52 was built in various factories in Germany, Austria and Poland and featured numerous simplifications compared to the class 50 original. Most obvious were the reductions in boiler equipment with only one sandbox and no feed dome, and the simplified cylinders. Further characteristics of the class 52 engines are the closed driver's cab with only one side window and a small ventilation attachment as well as the self-supporting tub-style tender.

After the end of the Second World War, many of these engines were distributed far and wide across the whole of Europe. They remained in operation, and every railway administration adapted the locomotive to their own particular requirements. Approximately 1,200 locomotives of this class were handed over to the PKP (Polskie Koleje Panstwowe), the Polish railway company. Here they were designated Ty2. After the war, about 150 new examples of these locomotives were built at the Polish locomotive factories Chrzanów and Cegielsky. They were named the Ty42 engines, based on their year of construction. The PKP received a further 200 Ty2 locomotives from the Soviet Union in the years 1962/63. The most important typical modifications on the Polish variants were the large PKP headlights at the front and at the rear of the tender. There were also versions with flat smoke chamber doors. In contrast to the original version, the generator and air dryer with oil separator were also fitted to the left or right running board.

Phasing out began in the 1980s, and was completed in 1993. Until steam traction was no longer used, the Ty2 was the largest locomotive series in Poland. Several locomotives from this series have survived to this day.



30





In detail



Lamps based on the Polish model



Smoke chamber doors in flat design



Chute under the smokebox doors



Elaborately reproduced air dryer with oil separator



Safety valves according to PKP type



Track scraper with rounded scraper plates



Free-standing and separate water tank lever



Type-specific details on the rear wall of the tender



Steam locomotive Ty2





Ер	III-IV
-	265
::::::	PluX16
ATTINE.	R2
00,00	LED
721	Cab



Photomontage

- ▶ With two large lamps at the front and also on the tender at the rear
- ▶ Generator and air dryer with oil separator attached to the left circulation line
- ▶ For the first time with PluX16 interface

Q2/2024						
70107	DC		7/2	•—•	£ 10	
70108	DCC	■	7/2	•—•	f 11	
78108	AC	•	7/2	•—•	ු ජි 11	



3 piece set: Passenger coaches



Ер	IV
 	723
不	40360
$rac{\sim}{100}$	40196



- ▶ Operating condition 1972
- ▶ Suitable for steam locomotive Ty2, items 70107, 70108, 78108





4 piece set: Goods wagons



Ep	IV
 	529
d∼þ	6560
d ~b	40183



- ▶ Covered goods wagon with moving sliding doors
- ▶ Flat wagon loaded with rail profiles
- ▶ Suitable for steam locomotive Ty2, items 70107, 70108, 78108





36

Electric locomotive 1046.06



Ep	IV
-	186
**********	PluX22
STIFE	R2
000	LED



Photomontage

From 1956 onwards, the ÖBB 25 procured lightweight baggage railcars of the class 4061. These were equipped with a baggage compartment and a conductor's compartment and designed for interurban express train transport in valley sections. This excluded the need for an extra baggage wagon. It became apparent during everyday operation that the baggage compartment was not suitable for its purpose, and therefore the class was redesignated as 1046 from 30th May 1976.

- ▶ Version with ÖBB logo and adhered digits without computer number
- ▶ Clear view through the baggage compartment
- ▶ Accurate reproduction of the skirted form
- ▶ With switchable steady light, individually switchable headlight or tail light, driver's cab and baggage compartment lighting in digital mode

Q2/2024				
7500054	DC		4/1	
7510054	DCC	1	4/1	
7520054	AC	4	3/2	





Electric locomotive 1670.02



Ep	IV
 	167
**********	PluX22
A1174	R2
000 ••	LED

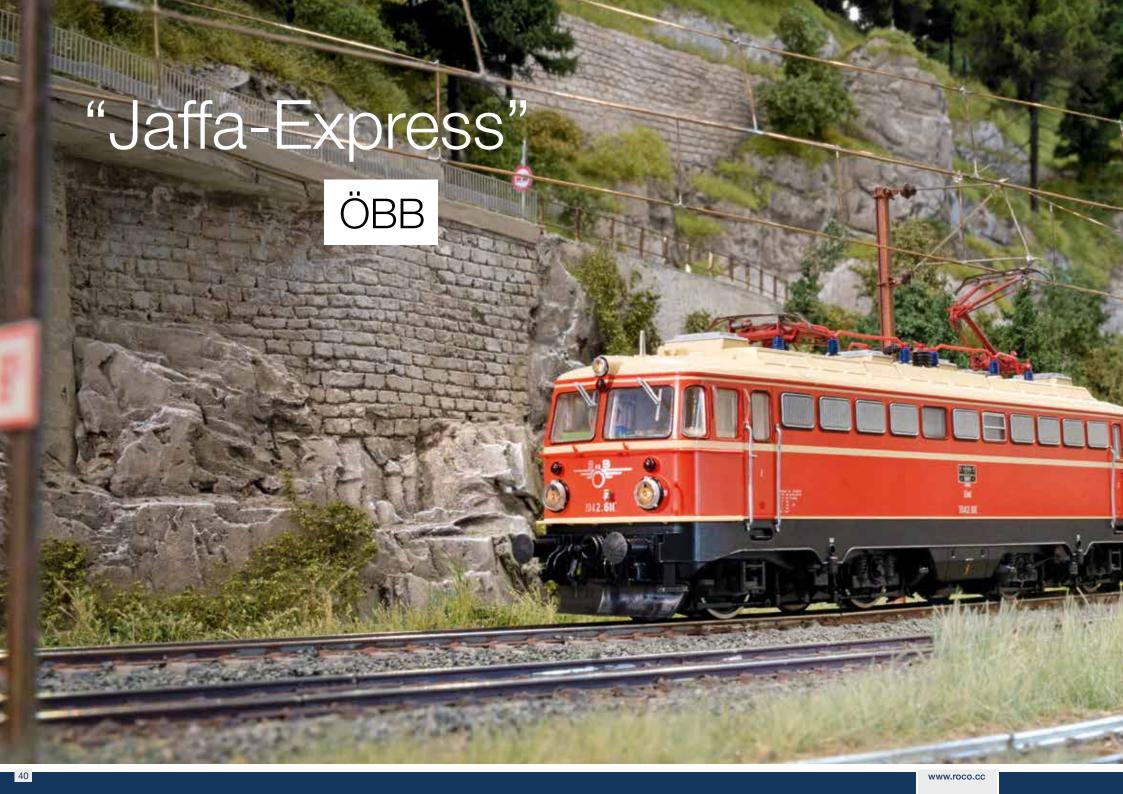


With its unusual axle arrangement (1A)'Bo(A1)', the locomotives of the 1670 class had a special position in the ÖBB vehicle fleet. The two middle driving axles are firmly mounted in the frame, the outer driving axles are combined with the neighbouring running axles to form a bogie.

The locomotives were initially intended for express train service, especially on the Salzburg – Innsbruck line. The 1670.02 was built in 1928 by the Krauss & Co locomotive factory in Linz. It was based in Innsbruck from 1965 until it was withdrawn from service in September 1980 and had the fir green colour scheme and no ÖBB logo until the end.

- **▶** Version with long roof
- ▶ Rubber-framed windows
- ▶ With individually switchable headlight or tail light and driver's cab lighting in digital mode

Q2/2024			
7500047	DC		4/2
7510047	DCC	4	4/2
7520047	AC	4	2/2







Due to increased frequencies in interurban express train traffic, the class 4010 railcars were used more on the Western line from the introduction of the 1975 summer timetable onward. As a replacement for these trainsets, locomotive-hauled coach trains featuring what were then the modern "Schlieren" coaches were deployed on the Southern line. To be able to offer passengers a higher level of quality, the "Schlieren" coaches used in these trains were fitted with velour-upholstered seats instead of the previous artificial leather seating. Whereas already-existent coaches were retrofitted to become the 1st class coaches, the 2nd class coaches were initially mainly supplied straight out of the series 300 stocks being delivered from the factory at the time. These trainsets were supplemented with newly-procured coaches equipped for a mobile buffet service - the so-called "Stamperl" coaches - from the same series.

It was decided that the outer appearance of these interurban express trainsets should also leave an impression. For this reason, the EMU 4010 was used as orientation for the paintwork on these coaches, except that instead of blue, they were painted in blood-orange to match the class 1042.5 which was to pull them. The coaches are marked "g. K." in train formation plans to signify that they are elevated comfort coaches. Such trains in their blood-orange and ivory livery proved highly conspicuous, and far more attractive than the previous shades of green paintwork predominantly used. They quickly received the nickname "Jaffa Express". Following delivery of the 1044.01 and 02, these two locomotives were also used on these routes.

Electric locomotive 1042.645



Ep	IV
—	186
•••••••	PluX22
ATTI	R2
00	LED



Photomontage

From 1966, more powerful engines were installed in the class 1042 locomotives so that a maximum speed of 150 km/h could be achieved. These locomotives were designated as class 1042.5 engines. The installation of a resistance brake necessitated their characteristic roof superstructure, and, in comparison to previouslysupplied locomotives, the position of their single-arm pantographs was reversed. They were used to pull all types of train, but mainly express passenger and freight trains, also across the border into Germany.

- **▶ Version with curved corner windows**
- ▶ With individually switchable headlight or tail light in digital mode
- ▶ Suitable for the wagon sets, items 6200026, 6200027

Q1/2024				
7500023	DC		4/1	
7510023	DCC	4	4/1	
7520023	AC	4	3/2	

4 piece set 1: "Jaffa-Express"



Ep	IV
-	1088
	1000
不	40420
4 ∼4	40106
ч—р	40196





▶ With train destination signs "D 535 Wien Südbf – Villach Hbf" included

Q4/2023 6200026

3 piece set 2: "Jaffa-Express"











▶ With train destination signs "D 535 Wien Südbf - Villach Hbf" included



Electric locomotive 1043 002-3



Ep	V
-	179
•••••••	PluX22
STIFE	R2
00,	LED

Mgs			- t			
				0	0	
250	TF		8	80P-1		7 5
TO THE		الحال				ALL P

Photomontage

- Design in most recent operation condition around 1999 with computer number
- ▶ Upper trim line only above the driver's cabs
- With switchable high beam and individually switchable headlight or tail light in digital mode

 Q4/2024

 7500072
 DC
 4/1

 7510072
 DCC
 ♣)
 4/1

 7520072
 AC
 ♣)
 3/2

Electric locomotive 1144.40







Photomontage



The 1144 040, also known as the modern nostalgia locomotive, is the last locomotive in this class still bearing the blood orange original design with black frame and ÖBB logo. It was put into service in the year 1979 as the 1044.40, and was equipped in 2010 with a push-pull operation and LED headlights before being redesignated as the 1144 040. However, the number 1144.40 is featured on the front. This locomotive still offers reliable service in this livery today.

- ▶ Design accords with current operating condition as retro locomotive
- Switchable high beam and individually switchable headlight or tail light as well as driver's cab lighting in digital mode

 Q3/2024
 DC
 4/1

 7500044
 DC
 4/1

 7510044
 DCC
 4/1

 7520044
 AC
 3/2

44 www.roco.cc

Electric locomotive 1216 227-9



Ep	VI
+	225
•••••••••••••••••••••••••••••••••••••••	PluX22
SALLY	R2
000	LED



Photomontage

- ▶ Elaborate roof design with four pantographs
- ▶ Use in international passenger and freight transport
- ▶ With switchable high beam and individually switchable headlight or tail light in digital mode

Q1/2024 7500032 7510032 7520032

Electric locomotive 1142 613-9







Photomontage

The 1142.613 was built by SGP Graz with the factory number 69916 and delivered in May 1973 as the 1042.613. The electrical part was produced by Siemens. In 1996, it was retrofitted in the TS factory Linz and redesignated the 1142.613. After that, the locomotive was sold to Germany (SVG) and later returned to Austria, where it has since then been in service for the Steiermarkbahn.

- ▶ Features small front headlights and adjacent rear lanterns
- > Switchable headlight or tail light in digital mode

Q2/2024				
7500042	DC		4/1	
7510042	DCC	•	4/1	
7520042	AC	4	3/2	







In 2018, ÖBB attracted a great deal of attention on the European railway market by ordering a new generation of night trains. Together with Siemens Mobility Austria, they presented the new vehicle generation based on the "Viaggio Comfort Next Level" passenger coach family only a short time later. Special attention was paid to state-of-the-art technology and collaboration with innovative partners. The specially developed lightweight bogies from the Siemens plant in Graz ensure smooth running and a perfect night's sleep for the passengers. The final production of the coaches, including final assembly, takes place at Siemens in Vienna. The windows of the coaches have a special surface that makes mobile communications in the train easier.

But the concept of the individual sleeping and couchette coaches alone is completely new in night train operation: In addition to high-quality 2- and 4-person compartments in the sleepers, which among other things feature their own toilet with shower facilities, it is mostly the Mini Cabins that are causing a sensation. They offer everything you need when travelling: Shelves, a folding table, reading lamps and separate storage facilities for shoes and luggage. Small seating areas in each mini cabin alcove are designed to encourage socialising, which is ideal for young travellers or groups. All in all, ÖBB will receive 33 7-piece trainsets, which it will use in Austria, Germany, Italy, Switzerland and the Netherlands, as well as in other countries. Maintenance of the modern trainsets will be carried out at the ÖBB plant in Vienna Simmering, which has been given its own modern maintenance hall especially for this purpose.





Electric locomotive 1116 195-9 "Nightjet"





Ер	VI
-	221
*********	PluX22
SATIFIC	R2
° • • •	LED
Z21	Cab



- ▶ With new "Nightjet" livery
- > Switchable high beam with individually switchable headlight or tail light in digital mode

Q4/2024				
70495	DC		4/1	
70496	DCC	4)	4/1	
78496	AC	•	3/2	






In detail



Delicate extra handle rails, UIC sockets and windscreen wipers



Correct application of the air conditioning units on the roof



Replication of all transition lines between the coaches



Mini Cabins with elaborate detail: Open and closed presentation of doors





Exact replication of bogies



Extra attached aprons with presentation of the components behind them



Detailed bogie covers

Harmonious application of all details on the




7 piece set: "Nightjet"



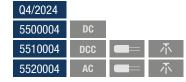


Ер	VI
 	2137
•••••••	PluX22
STITE	R2
000	LED





- ▶ Prototypical interior fittings on all coaches
- ▶ Multi-part sleeping compartment design
- ▶ Current-carrying coupling between all coaches (items 5510004, 5520004)
- ▶ With switchable high beam and driver's cab lighting as well as interior lighting in digital mode
- ▶ Variants with interior lighting fitted with different LEDs so that compartments have different levels of brightness or darkness





Electric locomotive 193 280-5



Ep	VI
H	218
**********	PluX22
STEP	R2
0	



Some of the locomotives of the Graz-based LTE Logistik- und Transport-GmbH have been given eye-catching designs. Vectron multi-system locomotive 193 280, which has been in service with LTE since 2020, received its new paintwork in November 2022. The multi-coloured design conveys the LTE philosophy. The machine is equipped with country package D-A-CH-I-NL.

- ▶ Model exclusively available from ROCO
- ▶ Elaborate printing
- ▶ With switchable high beam and individually switchable headlight or tail light and driver's cab lighting in digital mode

Q1/2024 71924 71925 79925

Electric locomotive 193 692-1



Ep	VI	
 	218	
•••••••	PluX22	
STATE	R2	
00	LED	



Photomontage



- ▶ Model exclusively available from ROCO
- ▶ Each side wall features a different design
- ▶ Elaborate printing in "Wood Works" design
- ▶ With switchable high beam and individually switchable headlight or tail light and driver's cab lighting in digital mode

Q1/2024 7500034 7510034 7520034

n:

On May 12, 2010, SBB placed the largest order for rolling stock in its history with Alstom (called Bombardier Transportation until January 2021). The order was for 59 double-decker trains for long-distance services, including 50 200-metre compositions and nine 100-metre compositions. The order was worth around 1.9 billion Swiss francs. The decision was made after a complex tendering process in accordance with international treaties and Swiss legislation. Due to the delay in delivery, Alstom had to provide three additional trains as part of an overall package.

In November 2017, the Federal Office of Transport (FOT) granted a temporary operating license for the Swiss network. Scheduled operations started on December 9, 2018. The first trains ran in scheduled service on the IR 13/37 line between Chur, St. Gallen, Zurich and Basel. Since the summer of 2022, a total of 23 IC200 trains, 30 IR200 trains and nine IR100 trains have been in operation.

The "LD double-decker" runs on the IC1 routes between Geneva and St. Gallen and the IC2/21 routes between Basel/Zurich and Lugano. It also alternates between other IR and RE routes. In double traction, the trains can be up to 400 meters long and offer 1,300 seats for passengers. An attractive family coach and a modern restaurant as well as the baggage compartment set the IC200 apart from the IR200. All the vehicles are pressurised, meaning they protect the passengers from pressure waves and ear pressure in tunnels and other areas. The "LD double-decker" is approved for a maximum speed of 200 km/h.

The trains have been gradually given the names of Swiss cities in recent years. Despite the initial insufficient reliability of this fleet, it has improved steadily since 2018. And when it comes to train cancellations, the "LD double-decker" has also reached the level of the other fleets and is today the reliable backbone of long-distance travel in Switzerland.







In detail



Elaborate replication of the characteristic front end



Complete design of the transition area



Complex replication of a roof area




Delicate engraving of the fan grilles, separately attached aerials



Detailed replication of the headlights and light functions



Deeply engraved bogie covers



Additional engraving on all coach bodies



8 piece set: Long-distance double-deck train RABe 502



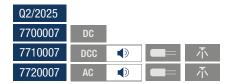


Ep	VI
 	2306
**********	PluX22
41174	R2
00000	CH
LED	



Grafik: SBB/CFF/FFS

- ▶ Prototypical interior fittings in all coaches
- ▶ Features power distribution couplings between all coaches
- ▶ Elaborate design with many separately attached details
- ▶ With switchable high beam and driver's cab lighting as well as interior lighting in digital mode



Electric locomotive Re 4/4^{II} 11131





Ep	IV
-	171
**********	PluX22
ATTA	DO





Z21 Ca	ab			
Q3/2024				
7500027	DC		4/1	
7510027	DCC	()	4/1	




Photomontage

- ▶ Epoch IV version without air conditioning unit
- ▶ Chrome-embossed inscriptions and numbers
- **▶** Etched factory signs
- ▶ With switchable high beam and individually switchable headlight or tail light, driver's cab lighting and machine room lighting in digital mode

Electric locomotive Re 4/4^{II} 11127



SBB





Photomontage



- ▶ Epoch V version without air conditioning unit
- ▶ Equipped with two train destination displays with "Locarno" and "Basel SBB" lettering
- **▶** Etched factory signs
- ▶ With switchable high beam and individually switchable headlight or tail light, driver's cab lighting and machine room lighting in digital mode

Q3/2024

7500138 7510138 7520138

Electric locomotive 460 078-9 "Nendaz"



SBE

Ep	VI
 	212
***********	PluX22
STIFE	R2
°°••	CH
LED	



Photomontage

Nenctor
and I would to

- ► Elaborate printing in the "Nendaz and I" design with different side designs
- ▶ Separately attached SBB logo at the front
- ▶ With switchable high beam and individually switchable headlight or tail light





Electric locomotive ES 64 U2-100



110171

Ep	VI	
	221	
	DluV2	

PluX22





Photomontage

- **▶** Design with Swiss package
- ▶ Version with three different pantographs
- ▶ Switchable high beam and individually switchable headlight or tail light in digital mode

 Q1/2024

 7500070
 DC
 4/1

 7510070
 DCC
 ♠)
 4/1

 7520070
 AC
 ♠)
 3/2

Electric locomotive 186 909-4 "Nightpiercer"







Baptised with the name "Monte Olimpino"
Side walls feature different designs
Version in special night-time design

 With switchable high beam and individually switchable headlight or tail light in digital mode

SBB Cargo International

▶ In cooperation with **RCICOIQ** DESIGN

Photomontage

Q4/2023				
7500035	DC		4/1	
7510035	DCC	•	4/1	
7520035	AC	4	3/2	

60 www.roco.cc



Electric locomotive 193 110-4 "Goldpiercer"





Photomontage

- ▶ Baptised with the name "Zugersee"
- Version with special design from the Silverpiercer series to mark the 300th locomotive from Railpool
- With switchable high beam and individually switchable headlight or tail light and driver's cab lighting in digital mode
- ▶ In cooperation with RUICOLX DESIGN

 02/2024

 7500038
 DC
 4/1

 7510038
 DCC
 ♠)
 4/1

 7520038
 AC
 ♠)
 3/1

Electric locomotive Re 620 086-9



CH



Photomontage

The Re 6/6s are six-axle electric locomotives of the Swiss Federal Railways which were purchased as a replacement for the Ae 6/6 for heavy-duty service on the Gotthard. With an hourly output of 7,850 kW and a top speed of 140 km/h, the Re 6/6, which was first put into service in 1972, is still considered one of the strongest locomotives in Switzerland today. Later designated the Re 620, they were equipped with driver's cab air conditioning from 2005.

- ▶ Version with off-centre "HOCHDORF" coat of arms
- Inset, finely-detailed etched parts such as ventilation grilles and windscreen wipers
- ▶ Finely-spoked wheels and pantographs

 Q4/2024

 7500033
 DC
 4/1

 7510033
 DCC
 ♠)
 4/1

 7520033
 AC
 ♠)
 4/2

62











Cisalpino AG, founded in 1993, was a railway company based in Muri near Berne. It was a joint venture between SBB and Trenitalia. Cisalpino, abbreviated to CIS, represented both the company name and the trains operated by it.

The company used standard trains hauled by locomotives for several railway connections running between Switzerland and Italy. These were mainly formed using EuroCity large-capacity coaches of the SBB as well as other coach types of the FS. Some of these received a Cisalpino livery. In August 2005, Cisalpino rented some class 484 locomotives. They were used for cross-border EuroCity traffic between Berne, Geneva and Milan. This meant that a locomotive change was no longer necessary at the border, which shortened the transition and therefore the total travel duration.

These locomotives featured a striking design in silver, red and light blue. In this way, the class 484 was used to haul passenger trains for the first time. Due to delivery delays on new multiple units, Cisalpino continued operation of the six locomotives until the end of 2007.



3 piece set 1: Cisalpino



Ep	V
-	909
不	40420
↔	40196





Bpm

Q1/2024 6200032

3 piece set 2: Cisalpino









Bpm

Q1/2024 6200033

Electric locomotive 420 501-9



Re 4/4 II 11110, built for the SBB in 1966, was sold to BLS at the end of 2004 together with five other machines. The Re 420 501 was not only the first silver "BoBo", it was also the only one that initially ran with an SBB number, but with the BLS logo on the SBB. The locomotive was used by BLS for passenger as well as freight traffic. The cargo ban only applied to numbers 507-512. The 501 was also the last Re 420 to leave BLS and was handed over to the Extrazug.ch association. It plans to paint it green again in the future.

- ▶ 1st construction series of Re 4/4 II
- ▶ Pantograph with innovative fastening
- ▶ Etched type plate
- With switchable high beam and individually switchable headlight or tail light, driver's cab lighting and machine room lighting in digital mode

Electric locomotive 485 012-9

7500028

7510028 7520028



- **▶ Version in modern Alpinist design**
- ▶ Pantograph with innovative fastening
- With switchable high beam and individually switchable headlight or tail light in digital mode



2 piece set: Electric locomotives 421 373-2 and 421 381-5



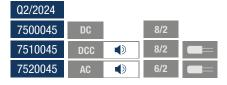
En	M
Ep	VI
-	354
······	PluX22
ATT.	R2
0000	CH
LED	
Z21	Cab





Photomontage

- **▶** Both locomotives fully equipped
- ▶ With CH and D pantographs with innovative fastening
- **▶** Different roof line colours
- > With switchable high beam, and individually switchable headlight or tail light, driver's cab lighting and machine room lighting in digital mode





Electric locomotive 1216 903-5

ČD

Ер	VI
-	225
**********	PluX22
STATE	R2
000 ••	LED



Photomontage

In September 2019, the Czech State Railways purchased locomotives 1216 902 and 903 from Rail Transport Service GmbH (RTS). After a thorough overhaul and repainting in the current Najbrt design, they are now mostly used in EuroCity traffic.

- ▶ "Najbrt" design
- ▶ Elaborate roof garden with four pantographs
- > Finely-detailed model with separately attached handle rails
- ➤ Switchable high beam and individually switchable headlight or tail light in digital mode

3 piece set: Eurofima coaches

















- ▶ Prototypical window frame in different colours
- **▶** Bogies of different types





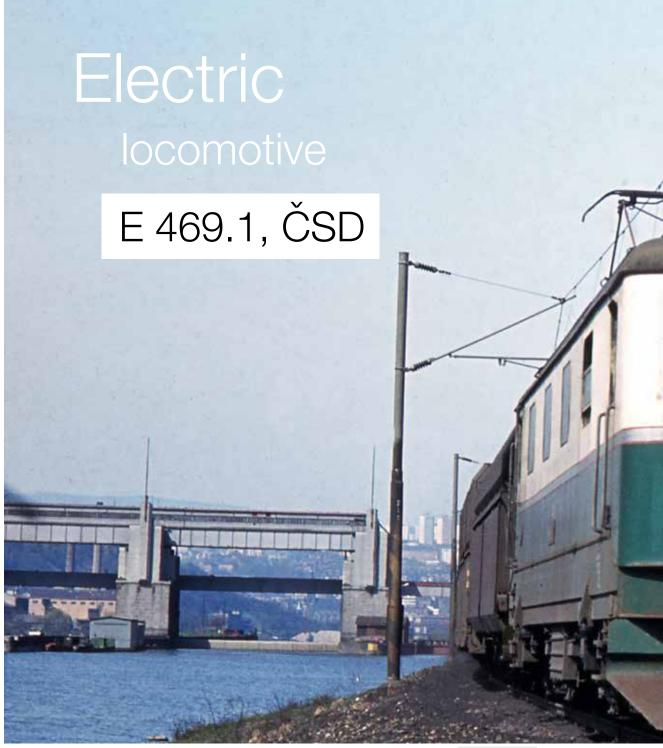


In the early 1960s, the former Czechoslovak State Railways (CSD) needed a new, powerful electric freight locomotives for the 3 kV direct current system in the northern and eastern part of the country. Experience with the E 499.0 and E 499.1 classes – originally developed as universal locomotives – showed that they could be better utilised in passenger service.

Locomotive E 499.157 was therefore modified during production for use in freight service and designated the E 469.001. This locomotive had the same power, but was equipped with a modified wheelset gearbox by the manufacturer. The service weight was also raised to 88 tonnes by a ballast weight. The series machines had a modified locomotive body. Unlike the E 499.0 with six circular windows per side section, the locomotives of the E 499.1 and E 469.1 classes had four angular windows installed. With a continuous output of 2,032 kW, they were able to achieve a maximum speed of 90 km/h. A total of 85 Skoda locomotives were delivered to the Czechoslovak State Railways.

The locomotives were mainly used for hauling freight trains on main lines with low gradients. Their preferred use was as coal block trains on the lines from the North Bohemian lignite basin to the east, but they were also used in Slovakia from the 1960s to the 1990s. As they were derived from the 499.1 class, the machines had electric train heating, meaning they could also be used with passenger trains. The main reason they were not often used in front of passenger trains was their low maximum speed. Most electrified lines had been designed for a maximum line speed of 100 or 120 km/h since the 1960s. That means the locomotives of the E 469.1 class were too slow for passenger trains. However, they could also be seen on selected routes in passenger service.

In 1988, the series designation E 469.1 was changed to 121. Some vehicles also went to the Slovakian railway company ZSSK. Several vehicles were modernised and acquired by private operators.







Electric locomotive E 469.1









Photo: Škoda/SOA Plzen

- ▶ Design of Skoda factory type 43E
- **▶** Design in delivery state
- ▶ Locomotive signs supplied as etched parts
- ➤ Switchable driver's cab and machine room lighting and individually switchable headlight or tail light

Q4/2024				
7500082	DC		4/1	
7510082	DCC	•	4/1	
7520082	AC	4)	3/2	



Electric locomotive 383 006-4



ČD Cargo

Ep	VI
 -	218
**********	PluX22
STIFE	R2
000	LED



Photomontage

- **▶** Elaborate printing
- ▶ Use in international freight traffic
- ▶ Free-standing handle rails, in part made from metal
- > Switchable high beam and individually switchable headlight or tail light and driver's cab lighting in digital mode

Q2/2024				
7500041	DC		4/1	
7510041	DCC	•	4/1	
7520041	AC	4	3/1	





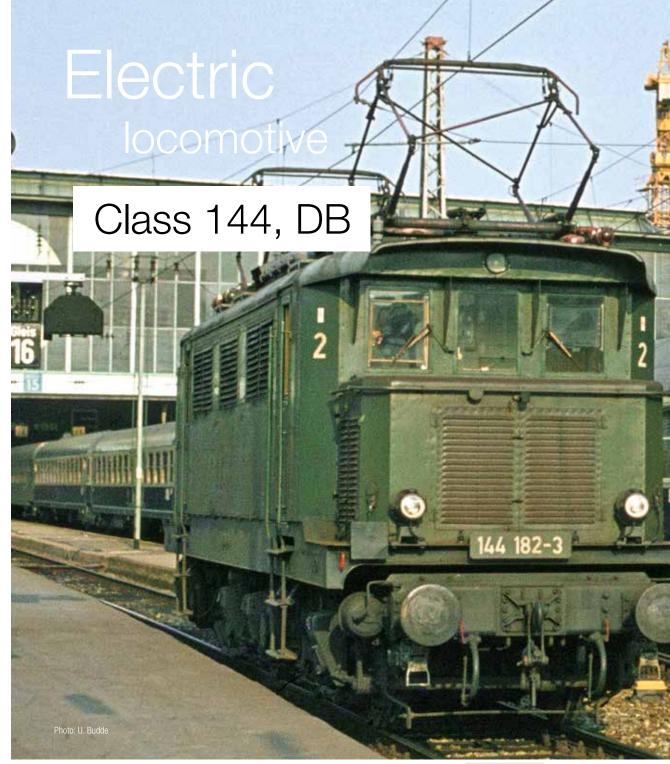
n:

The service history of the E 44 (from 1968 as the DB class 144) lasted for more than half a century. A highly impressive achievement. Although the engines in this series did not enjoy such prominence as the younger E 18/E 19s, they represent important milestones in the development of German locomotive construction and, as it were, acted as "jack of all trades", being capable of drawing practically every train and working with almost every other locomotive at the head of a train. What is more, it is truly a locomotive with character, which is important for model railway enthusiasts.

In the 1920s, it was realised that pursuing the development of electric locomotives with rod drive was becoming impractical, and the focus turned to the single-axle drive in general (E 16), and then specifically to bogie design. The German State Railway Company (DRG) was able to draw on its positive experience with bogie locomotives (e.g., the Bavarian EG 1/later the E 73), but it was initially believed that the axle-hung drive would not be able to cope with higher speeds.

In order to gather further experience with bogie locomotives, three test locomotives were constructed by various manufacturers in 1930/31 and handed over to the Reichsbahn for testing. After extensive testing, it was discovered that the E 44 001 (Siemens) and the 44 101 (Maffei-Schwarzkopf/BMG) had most effectively proven their worth. Consequently, the revised E 44 001 design served as the basis for the production engines. Between 1932 and 1954, a total of 187 locomotives were put into service. Seven engines were procured by the DB after the war ended. They had a power output of 2,200 kW and a top speed of 90 km/h.

The E 44, from which the E 44.5, E 93 and E 94 series were further developed, can justifiably be called one of the most reliable and successful electric locomotives ever built, since it firmly established the viability of the bogie design and the axle-hung drive. Without the E 44, the engine family comprising the E 10, E 40, E41 and E 50 would be inconceivable.





Electric locomotive 144 029-6





Ер	IV
 -	176
	PluX22
STEP	R2
00 ••	LED



Photomontage

EDITION FREILASSING

Over the coming years, selected models from the former engine shed Freilassing are to be reproduced under the label "Edition Freilassing".

The first locomotives, at the time still running under steam, entered the locomotive shed with its 20 tracks in the year 1905. Around 20 years later, the electric locomotive workshops were constructed, and further buildings followed over the subsequent years. ROCO, too, has close connections with the Bavarian city of Freilassing, as the company's first sales office was located here. Look forward to the models in this unique edition!

Q3/2024				
7500078	DC		4/1	A STATE OF
7510078	DCC	•	4/1	
7520078	AC	4)	3/2	

- **▶** Separately attached windscreen wipers
- ▶ Free view through the driver's cab
- ▶ Wheelsets with low wheel flanges
- ▶ With switchable low beams, individually switchable headlight or tail light and driver's cab lighting and machine room lighting in digital mode

Roco

In detail



True to the original design of the lamps




Exact replication of the bogie covers



Driver's cab with applied details



Separately attached windscreen wipers





Pantographs type SBS 10 elaborately realised and invisibly fastened



Replication of the machine room corresponding to the prototype



Fine engraving

2 piece set: Electric locomotives 151 094-0 and 151 117-9



Ep	IV
-	448
••••••	PluX22
ATTIME.	R2
00,	LED







Photomontage

As high points in the goods transport, the 151 class locomotives hauled the heaviest ore trains in Western

Europe between the North Sea ports and the Peine-Salzgitter steelworks and the Saarland from 1976 onwards. The trains carried loads of up to 5.700 tons. It operated only in double traction and with an automatic coupling, since the conventional screw coupling would not have withstood the very high traction load.

- ▶ Both locomotives fully equipped
- ▶ Perfectly matches the wagon sets items 77030, 77031
- ▶ Coupling type AK69e is attached to the package
- ▶ Individually switchable headlight or tail light and driver's cab lighting in digital mode

Q1/2024				
70407	DC		12/4	
70408	DCC	4	12/4	
78408	AC		8/4	

3 piece set 1: Ore wagons











Faals 150



- ▶ Use in block trains that carry ore
- ▶ Functional automatic couplings type AK69e attached
- ▶ Item 77031: Different running numbers







3 piece set 2: Ore wagons



Ер	IV
-	519
↔	40196







Faals 150



Faals 150

- ▶ Use in block trains that carry ore
- ▶ Functional automatic couplings type AK69e attached
- ▶ Item 77030: Different running numbers





The "Hispania-Express" was a traditional, international express train, introduced in 1963 between Copenhagen and Port Bou on the French-Spanish border. Its route ran via Hamburg, Frankfurt(M), Basel, Geneva, Lyon and Narbonne.

Since 1969, this train started and ended in Hamburg, and was run in Germany from that time forward as an "accelerated express train" with a maximum speed of 160 km/h, as is otherwise only the case for TEE and F or IC trains. In the summer of 1979, the train became the double-class Intercity "Hispania", but only as far as Geneva; it then continued from Basel with through coaches to Port Bou.

The train is to be recreated in line with the 1976/77 timetable year prototype, as the "Hispania" hauled a particularly large number of 1st/2nd class coaches (ABüm) in that year. These were the typical through coaches of the German Federal Railway. Throughout the seventies, an air-conditioned TEE dining coach of the type WRümz 135 was used in the "Hispania". Its roof-mounted pantograph was ideal for running the electric kitchen without interruption even during locomotive changes in Frankfurt(M), Basel, Delémont and Lausanne.

In order to reach 160 km/h, it was necessary to haul the train with the class 103 engine, and have coaches featuring magnetic rail brakes. The first ocean-blue/beige seating coach models also joined the colourful block train.

From Basel onwards. SBB locomotives of the classes Re 4/4^{II} and Re 6/6 were used.



84 www.roco.cc



Electric locomotive 103 002-2



Ер	IV
	224
	PluX22
STEP	R2
000	LED



103 002-2

Photomontage

- ▶ Pilot series version with scissors pantographs
- ▶ Operating condition: up to 1976
- ▶ With individually switchable headlight or tail light, driver's cab lighting and machine room lighting in digital mode
- ➤ Suitable locomotive for D 377 "Hispania Express", items 6200051, 6200052, 6200053

Q3/2024				
7500064	DC		6/2	
7510064	DCC	1	6/2	
7520064	AC	4)	4/2	



3 piece set 1: D 377 "Hispania-Express"







BDüm 273 Photomontage

- ▶ All coach sets condition as at the middle of the 1970s
- First Büm 234 built without steam heating
- First BDüm 273 built without steam heating
- ▶ With train destination sign Hamburg Basel/Geneva





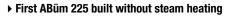
Roco

3 piece set 2: D 377 "Hispania-Express"



Ер	IV
 - -	922
$rac{\sim}{1}$	40196
不	40420





- ▶ First WRümz 135 built with pantograph and TEE lettering
- ▶ With train destination sign Hamburg Geneva





Hamburg



3 piece set 3: D 377 "Hispania-Express"



Ер	IV
-	909
岭	40196
不	40420



- ABüm 225
 - ▶ Last ABüm 225 built
 - ▶ With train destination sign Hamburg Port Bou/Chur





Electric locomotive 110 504-8



Ep	V
L -4	100
	190
	PluX22
ATTA	R2
2 -	
001.	LED



Photomontage

In addition to the class 103, the class 112 in beige-red livery is most certainly one of the most elegant locomotives in the DB fleet from the 1970s and 80s.

In November 1994, the 114 504 was redesignated to 110 504, and put into regional service in the Stuttgart area. This hard-working locomotive featured prominently in railway fan photography due to its special paintwork.

- ▶ Design in beige-red livery with DB AG logos
- ▶ Finely detailed model with many separately attached plug-in parts
- ▶ With individually switchable headlight or tail light in digital mode

Q1/2024			
7500017	DC		4/1
7510017	DCC	•	4/1
7520017	AC	4	3/2





3 piece set 1: Commuter coaches



Ep	V-VI
	909
**********	PluX22
ATTIVE.	R2
00	LED
➾	40196
杰	40420



- ▶ Coach condition as at the end of the 1990s
- ▶ Control coach in the Hannover conversion from 1989
- ▶ Seating coach Bn and ABn in the OFV conversion
- ▶ Suitable for electric locomotive 110 504, items 7500017, 7510017, 7520017
- ▶ Detailed information on the design differences on the ROCO website





2 piece set 2: Commuter coaches



Ер	V-VI
 	606
ӷ	40196
不	40420





▶ Coach condition as at the end of the 1990s

- ▶ Elaborate printing in typical peacock-eye pattern
- ▶ Both coaches feature ocean-blue longitudinal girders
- ▶ Detailed information on the design differences on the ROCO website

Q2/2024 6200035



Electric locomotive 141 278-2



Ep	IV
	180
	PluX22
STEP	R2



Photomontage

- ▶ For the first time with multi-nozzle fan grilles
- > Etched catwalks and windscreen wipers
- ▶ With individually switchable headlight or tail light and driver's cab lighting in digital mode

 Q3/2024

 7500056
 DC
 4/1

 7510056
 DCC
 4/1

Electric locomotive 180 004-4



7520056





Photomontage



- > Pantographs with innovative attachment
- ▶ Finely-detailed design of the bogies as well as the spoked wheels
- With switchable driver's cab and control panel lighting as well as machine room lighting in digital mode

 Q2/2024
 DC
 4/1

 7500052
 DC
 4/1

 7510052
 DCC
 4)
 4/1

 7520052
 AC
 3/1
 ■

94 www.roco.cc



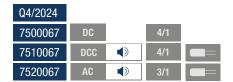
Electric locomotive class 101



ROCO is continuing its cooperation with Fahrtziel Natur (Destination Nature) after the great popularity of the 101 019! From early summer 2024, another locomotive will display a message of climate-friendly and, above all, car-free tourism on its large sides. Exclusively at ROCO, the special model of the "Fahrtziel Natur" locomotive will be available from autumn 2024. Make sure to get this special model for your collection!

- ▶ Model exclusively available from ROCO
- Free-standing handle rails and windscreen wipers, in part made from metal
- With switchable high beam and individually switchable headlight or tail light and driver's cab lighting in digital mode





Electric locomotive 185 389-4



- ► Particularly elaborate printing in CO₂ design
- > Separately applied windscreen wipers
- With switchable high beam and individually switchable headlight or tail light in digital mode
- ▶ Officially licensed by AUDI AG *

Q1/2024				
7500015	DC		4/1	
7510015	DCC	•	4/1	
7520015	AC	4	3/2	

^{*} Trademarks, design patents and copyrights are used with the approval of the owner AUDI AG.



Electric locomotive 155 138-1





Ep	VI
 	225
**********	PluX22
ATTA	R2
00	LED



Photomontage

- ▶ For the first time with square buffers
- ▶ Operated across Germany in freight transport under different transport companies
- ▶ With individually switchable headlight or tail light and driver's cab lighting in digital mode

Q1/2024 70468 DC 6/2 70469 DCC ♠) 6/2 78469 AC ♠) 4/2

Electric locomotive 155 239-7







Photomontage

From 1977, the railway company of the German Democratic Republic procured 270 class 250 class locomotives (later renamed the class 155) for heavy goods transport. Due to their lack of streamlined curves, which are of negligible importance at their low top speed, they were given the nickname "Strom-Container" (electricity container) or simply "Backstein" (the brick).

- ▶ Continuation of the EBS series in a new design
- ▶ With switchable headlight or tail light and driver's cab lighting in digital mode
- ▶ In cooperation with RCICOIX DESIGN und ATTACK

Q2/2024				
7500059	DC		6/2	
7510059	DCC	•	6/2	
7520059	AC	1	4/2	



Electric locomotive 193 818-2



Ep	VI
 	218
**********	PluX22
A1174	R2
0	LED



Photomontage

- **▶** Design as SIEMENS advertising vehicle
- ▶ Europe-wide deployment at various railway companies
- With switchable high beam as well as individually switchable headlight or tail light and driver's cab lighting in digital mode

 Q1/2024

 7500040
 DC
 4/1

 7510040
 DCC
 ♠)
 4/1

 7520040
 AC
 ♠)
 3/1

Electric locomotive 193 997-4



Ер	VI
 	218
•••••••	PluX22
STIFE	R2
00	LED

78065



Photomontage

"We bring the power of 8,500 horses to the rails" is the slogan on the side walls of the Vectron multi-system locomotive. The basic motif of the labelling is the hand-drawn silhouettes of horses. The locomotive of railway transport company TX Logistik is rented from Railpool and is in use in Germany, Austria and Hungary. It is already the third locomotive with an advertising motif alluding to the horsepower of freight train engines.

- ▶ Model with elaborate printing exclusively from ROCO
- With switchable high beam and individually switchable headlight or tail light and driver's cab lighting in digital mode
- In cooperation with Local More



Electric locomotive 189 112-6



AKIEI

Ep	VI
-	225
**********	PluX22
STIFF	R2
00	LED

Q2/2024



Photomontage

Akiem S.A.S., based in Saint-Ouen near Paris, is a French leasing company for locomotives. The company is one of the leading lessors of locomotives in the continental European rail market. Akiem owns over 750 locomotives from different manufacturers.

- ▶ Operation in cross-border transport
- ▶ Elaborate roof design with four pantographs
- ▶ Individually switchable headlight or tail light in digital mode

Electric locomotive 186 444-6







Photomontage



- → Two-coloured pilot
- ▶ With separately attached plug-in parts, in part using etching technology
- With switchable high beam and individually switchable headlight or tail light in digital mode

 Q4/2024

 7500074
 DC
 4/1

 7510074
 DCC
 ♠
 4/1

 7520074
 AC
 ♠
 3/2



Electric locomotive 386 012-9



Ep	VI
 -	217
**********	PluX22
STIFF	R2
000	LED



Photomontage

Metrans is one of the leading European providers of intermodal container transport in seaport-hinterland services. The company owns 43 class 186 electric locomotives. These locomotives are registered in the Czech Republic and incorporated as the class 386.

- ▶ Use in cross-border transport to haul freight trains
- ▶ With switchable high beam and individually switchable headlight or tail light in digital mode

Q1/2024				
7500016	DC		4/1	
7510016	DCC	4	4/1	
7520016	AC	4	3/2	



Electric locomotive 193 402-5



Ep	VI
 	218
**********	PluX22
4117	R2
0	LED



Photomontage

Alpha Trains is the leading rail vehicle rental company in Europe. The company owns more than 950 locomotives and multiple units. In November 2022, Alpha Trains ordered 15 more Vectron locomotives. The new Vectron MS and AC locomotives with a maximum output of 6.4 megawatts and a maximum speed of 200 km/h round out the existing Alpha Trains fleet. Among other routes, the locomotives are used on the Germany – Austria – Italy line.

- ▶ Use in international freight traffic
- ▶ With detailed roof design
- ▶ Free-standing handle rails, in part made from metal
- ▶ With switchable high beam and individually switchable headlight or tail light and driver's cab lighting in digital mode





Electric locomotive BB 9338





Ep	IV
 	186
:::::::	PluX16
STIFF	R2
0	LFD



Photomontage



In 1968/69, 40 of these powerful universal locomotives were purchased by SNCF. They were used in high-quality passenger train service as well as for hauling express freight trains. The top speed was 160 km/h with a power output of 4,240 kW.

- **▶** With finely-detailed pantographs
- ▶ With many separately attached plug-in parts, in part using etching technology
- ▶ Individually switchable headlight or tail light in digital mode



Electric locomotive BB 7290



SNCF

Ер	IV-V
-	201
**********	PluX22
STEP	R2
00	LED



Photomontage



- ▶ Features engraved running numbers on the side walls and digits adhered to the front in line with the prototype
- ▶ Locomotive for the transport of Talgo trains in France with red parts on the buffers
- ▶ Switchable high beam, parking and warning light as well as individually switchable headlight or tail light in digital mode

Q2/2024 7500043 7510043

www.roco.cc



Electric locomotive 185 552-7



SNCF

Ep	VI
 	217
•••••••	PluX22
STIFE	R2
00	LED



Photomontage

Together with the DB-185s, these locomotives 185 551 – 557 were the first TRAXX engines approved for use in France. They were delivered to MRCE in 2005/2006 in black livery. The Nightjet transport Paris – Cologne – Vienna was introduced in December 2022. The night connection is operated as a joint venture between the SNCF and the Austrian Federal Railways. Amongst others, specially-designed engines are used to haul the trains.

- **▶** Design features Nightjet transport labelling
- **▶** Pantographs with innovative fastening
- ▶ Separately applied windscreen wipers
- > With switchable high beam and individually switchable headlight or tail light and driver's cab lighting in digital mode





Electric locomotive E.656.009



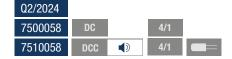
Ep	V
-	210
*******	PluX16
STEP	R2
000	LED



Photomontage

The E.656 class is a six-axle Italian electric locomotive class nicknamed "Caimano" (English: cayman). It is an advancement of types E.636, E.645 and E.646 also with a split locomotive body. Compared to type E.636, however, they have modified axle and pivot spacing. The high tractive force and the maximum speed of 150 km/h means it can be used to pull passenger and freight trains.

- ▶ Version with horizontal dampers
- ▶ Pantographs FS type 52 with bent slide plate
- ▶ Individually switchable headlight or tail light in digital mode



Electric locomotive E412 013







Photomontage



- ▶ For the first time with PluX22 interface, LED lighting and available as sound model
- ▶ Both pantograph variations in delicately crafted design
- ▶ With switchable headlight or tail light in digital mode

Q4/2024				
70464	DC		4/1	
70465	DCC	•	4/1	
78465	AC	1	3/2	

106 www.roco.cc



Electric locomotive RC4 1139



Ep	VI
-	179
**********	PluX22
STIFF	R2
000	LED



Photomontage

To cope with increased transport volumes, the Swedish rail operator Inlandståg purchased an electric locomotive from Green Cargo in 2019. The newlydesignated RC4 1139 was painted at Tagab in a conspicuous red design. During the course of these changes, the locomotive, built in 1975 by ASEA, was given the name Elektra.

- ▶ Roof edge with wide, additional box vent superstructures
- ▶ Equipped with Norrland obstacle deflector
- ▶ With switchable high beam and individually switchable headlight or tail light in digital mode

Q1/2024 7500008 7510008 7520008

Electric locomotive 9902



Ep	VI
-	201
**********	PluX22
STIFFE	R2
00	LED



Photomontage

Created together with ROCO, an electric locomotive of the 1600 series shines with an eye-catching design. An attractive ambassador locomotive has been designed featuring the "Tommie and Tess" children's books. Charming motifs from these popular books decorate the sides of the locomotive and make it an absolute must-have for every collector.

- ▶ Model exclusively available at ROCO
- ▶ Each side wall features a different design
- ▶ Pantographs with innovative fastening
- ▶ With many separately attached plug-in parts, in part using etching technology
- ▶ Individually switchable headlight or tail light and driver's cab lighting in digital mode

Q4/2024 7500089 7510089 7520089

Electric locomotive 1207



Ep	III
-	208
***********	PluX22
ATTA	R2
°°•	NL
LED	



Photomontage

- > Finely-detailed design with many separately attached plug-in parts, in part using etching technology
- ▶ With individually switchable headlight or tail light and driver's cab lighting in digital mode
- ▶ Locomotive suitable for Plan-D coach set, item 6200049

Q1/2024 7500051 7510051 7520051

4 piece set: Passenger train coaches "Plan D"



Ер	III
 - -	1032
不	40360
4~	40196







Photomontage



Electric multiple unit Plan V 466



Ep	VI
-	599
**********	PluX22
STEP	R3
00 ••	LED



Q4/2024					
7700009	DC		2/1	不	
7710009	DCC	4	2/1	不	
7720009	AC	•	2/1	不	

Electric locomotive 1619



Ер	VI
-	201
•••••••	PluX22
STIFFE	R2
00,	LED



Photomontage

The NS received these four-axle electric locomotives of the 1600 series based on the French electric locomotive BB 7200. In the year 1981, when they were introduced, they were the strongest NS locomotives in the fleet. With an operating weight of 83 t, their output was 4,540 kW, and their maximum speed was 140 km/h.

Logistics service provider Raillogix also operates locomotives from the former fleet of the Netherlands State Railways. The company organises rail transports for various types of freight such as containers, metals, bulk goods and consumer goods.

- ▶ Design without air conditioning unit
- **▶** With signal horn box
- ▶ Pantographs with innovative fastening
- ▶ Individually switchable headlight or tail light and driver's cab lighting in digital mode





The mission of the "De Karel" Foundation is to preserve industrial heritage with a focus on historical railway material. This would not only be done through maintenance, but also through operation. Operation of the train means it is visibly preserved for Dutch culture.

The Karel Foundation also focuses on the preservation of legacies and bequests. All proceeds go to preservation of the "De Karel" trainset, maintenance of the certificate and KWF Dutch Cancer Society.

- ▶ For each model sold, a donation goes to the Karel Foundation
- ▶ Interior lighting fitted as standard ex works, can only be switched in digital mode
- ▶ Design by Jesse van de Meulen





Electric Iocomotive EU46-523



PKP CARGO

Ep	VI
+	218
***********	PluX22
ATT 14	R2
00,	LED



Photomontage

In 2022/23, PKP Cargo received five more Vectron MS locomotives. Unlike the grey painted locomotives previously delivered, they received the blue PKP Cargo design. They are approved for Poland, Germany, Austria, Czech Republic, Slovakia and Hungary.

- **▶** Current PKP Cargo design
- ▶ Free-standing handle rails, in part made from metal
- ▶ With switchable high beam and individually switchable headlight or tail light and driver's cab lighting in digital mode

Q1/2024			
70057	DC		4/1
70058	DCC		4/1
78058	AC	4	3/1

112





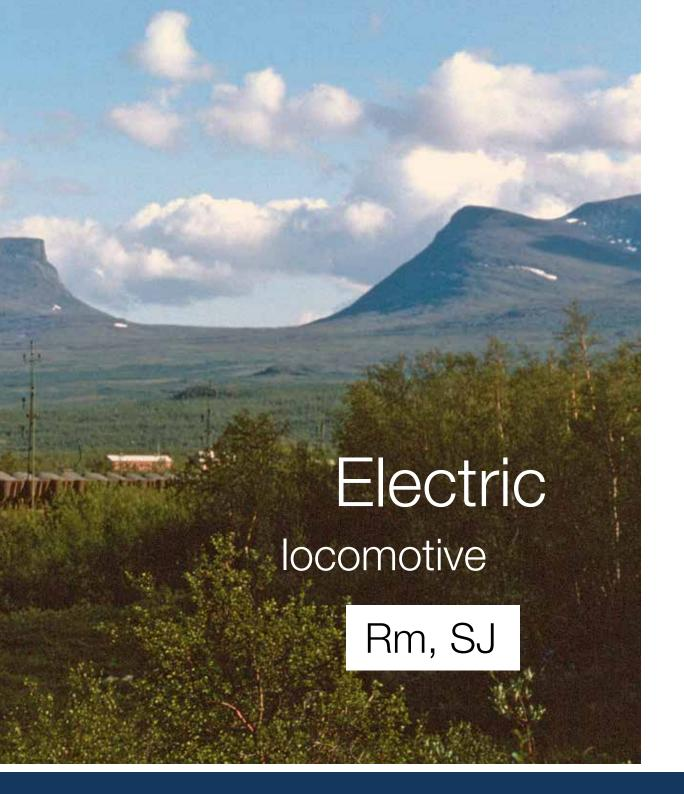




The Iron Ore Line (Malmbana), running north of the Arctic Circle from the Norwegian ore port of Narvik via Kiruna in northern Sweden and right up to Luleä on the Baltic Sea, went into full-service operation in 1903. Electric operation on the Iron Ore Line dates back to 1922, when the first electric locomotive was put into service there: initially on the line from Kiruna to Luleä, and the following year to Narvik. From the very beginning, the use of electric power to drive locomotives made it possible to run ore trains which were 40 percent heavier than in the steam era, even though the Swedish State Railways, Statens Järnvägar (SJ) used five-axle R-class steam locomotives - which could reach a service weight of 130 tonnes including tender.

As a replacement for the three-part electric locomotives with rod drive of the class Dm3, six Rm 1257 - 1262 units based on the Rc4 were built in the 1970s for ore transport on the Kiruna - Narvik line, with a higher weight, different transmission and lower top speed (only 100 instead of 135 km/h). The installation of added ballast increased the service weight to 92 tonnes. Accordingly, the bogies had to be retrofitted for increased stability and the brake system had to be reinforced. For ore transport, the obligatory central coupling and the ore train wagon brake were also required.

The Rc family, which has proven its worth in the rest of Sweden, was denied success on the Malmbana. In purely mathematical terms, double traction should have been sufficient for the 5,200-tonne ore trains. However, due to the high tendency for these trains to skid, three Rms were required for traction. Initially, the units were used in triple traction Rm+Rm+Rm; later the composition was changed to Rm+Rc4+Rm. However, the expected success did not materialise as desired, meaning that the tried and tested Dm3s continued to pull the ore trains and the Rms, after several conversions, were used as individual units in regular freight train service.



2 piece set: Electric locomotives Rm





Ep	IV
 -	358
**********	PluX22
STIFE	R2
00,	LED





Photomontage


- **▶** Design in original condition
- ▶ Prototypical front with automatic coupling
- **▶** Both locomotives fully equipped
- ▶ With switchable high beam and individually switchable headlight or tail light in digital mode

Q3/2024				
7500048	DC		8/2	
7510048	DCC	4	8/2	
7520048	AC		6/4	

In detail



Rubber-framed front windows



With additional roof fans





Small fans on the side walls



Separately attached mirrors



Prototypical wheelsets without disk brakes



Front equipped with additional hoses



4 piece set 1: Ore wagons









Photomontage

Valid for all models on this page:

- ▶ With authentic ore load
- ▶ Filigree models with separately attached parts

4 piece set 2: Ore wagons



Ep	IV
(m m)	293
ų~þ	40196





Photomontag

Q2/2024 6600069


Electric locomotive 193 580-8



Q2/2024

6600068





Photomontage

The Vectron locomotive 193 580 was the first of the design series with protected animals from the Budamar Group. The new design of the Vectron locomotives underlines the fact that rail transport represents a responsible approach to the environment. In addition to Slovakia, the Czech Republic and Hungary, the locomotives are also mainly operated in Germany and Austria as well as throughout Europe.

- ▶ Model exclusively available at ROCO
- ▶ With curved door handle
- With switchable high beam as well as individually switchable headlight or tail light and driver's cab lighting in digital mode
- ▶ In cooperation with | RCICO | DESIGN

 Q3/2024

 7500063
 DC
 4/1

 7510063
 DCC
 ♠
 4/1

 7520063
 AC
 ♠
 3/1
 ■



Diesel locomotive 2043.33



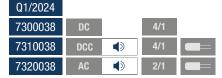
Ер	IV
	182
**********	PluX22
STIFE	R2
000	LED



Photomontage

In the middle of the 1960s, the $\ddot{O}BB$ commissioned a new class of diesel locomotives to replace the class 52, 77 and 93 steam locomotives. Following the production of several prototypes, the Jenbacher Werke supplied the class 2043, featuring a 1,500 hp two-stroke diesel engine. Originally, this locomotive was approved for 100 km/h, and later for 110 km/h. With its axle pressure of 17 tonnes, it was also suitable for operation on branch lines.

- ▶ Authentic design with red wheels
- With switchable high beam and individually switchable headlight or tail light and driver's cab lighting in digital mode



Diesel locomotive 2062 007-6







Photomontage

n:

- ▶ Design features third headlight and shunting radio antenna
- ▶ Engine front end and gearbox block made from die-cast zinc, meaning increased service weight and high tractive force
- ▶ With set of etched signs enclosed

Q2/2024				
7310031	DCC	4)	2/1	
7320031	AC		2/1	



Diesel locomotive 2016 921-6



ADRIA TRANSPORT

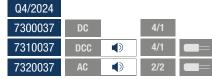
Ep	VI
 -	221
**********	PluX22
STEP	R2
00	LED



Photomontage

Adria Transport was founded in 2005 as a joint venture between Graz-Köflacher Bahn und Busbetrieb GmbH (GKB) and the operating company of the port of Koper (Luka Koper). The fleet also includes two Siemens Eurorunner (Hercules) diesel-electric locomotives, which, among its other advantages, do not require the power supplied on the Koper-Prešnica-Divaca line, meaning more trains can run on the line. The 2016 921, which went into operation in 2012, is called "Ingrid".


- ▶ Exterior mirrors enclosed to portray folded and unfolded positions
- Separately attached handle rails, windscreen wipers and UIC sockets
- With switchable high beam and individually switchable headlight or tail light in digital mode





Diesel locomotive 752 068-7







Photomontage


The class T 478.1 was a diesel-electric general-purpose locomotive of the CSD. From 1966-1971, a total of 230 class T 478.1 locomotives and 82 class T 478.2 locomotives were delivered. The freight train version T478.2 (from 1988: class 752) had a ballast weight installed in place of the boiler. In the 1990s, several colourful Bardotkas were created, in part featuring interesting paintwork. The 752 068 used in freight transport received a livery based on the T 478.1002 prototype finished at the end of 1964.

▶ With etched sign sets enclosed for CSD and CD versions



Diesel locomotive T 478 1184







Photomontage

The class T 478.1 was a diesel-electric general-purpose locomotive of the CSD. From 1966-1971, a total of 230 class T 478.1 locomotives were delivered. A built-in steam boiler heated the train. The protruding structures under the front windows quickly earned it the nickname "Bardotka", loosely named after Brigitte Bardot, the French actress.

The locomotives have gone through several colour variations over the years. Starting in the mid-1970s, the first uniform colour scheme was used for CSD diesel vehicles. The locomotive body was painted cherry red and the roof and chassis were painted grey.

Design of the third construction series featuring corrugated side walls up to the edge of the roof





Diesel locomotive T 679.1



ČSD

Ер	IV
-	202
**********	PluX22
STIFE	R2
00,	LED



Photomontage

- ▶ For the first time with complete brake air lines including fully formed air tanks
- > Particularly authentic reproduction of the bogies
- ▶ With individually switchable headlight or tail light, driver's cab and engine room lighting in digital mode

Q3/2024

7300040 7310040



Diesel locomotive class 742



Ep	V
 - -	156
***************************************	PluX22
STEP	R2
00,00	CZ
LED	



Photomontage

- ▶ Design from the 4th series with ribbed driver's cab side wall
- > Free view through the driver's cab
- **▶** Finely-detailed safety railings
- ▶ Wheelsets with low wheel flanges
- ▶ With individually switchable headlight or tail light, driver's cab lighting and engine room lighting in digital mode

Q2/2024

7300014 7310014









Diesel railcar M 152 0262 with trailer




Ep	IV
 - -	322
**********	PluX22
STIFF	R2
000 ••	LED



Q3/2024					
7700010	DC		2/0	不	
7710010	DCC	•	2/0	不	

Diesel locomotive 750 275-0







Photomontage

The so-called "Taucherbrille" (diver's goggles) or "Brillenschlange" (spectacled cobra) was developed and built at CKD in Prague. The class T 478.3 (from 1988 class 753) was supplied to the CSD from 1970 onwards, and these 408 locomotives became a familiar sight on non-electrified main lines. Due to a lack of locomotives with electrical train heating, over 100 of these engines were retrofitted from 1991. The Reko locomotives received the new class designation 750, whereby the serial number remained the same.

- ▶ Finely-detailed model with many separately attached plug-in parts
- ▶ Used to haul passenger and freight trains up to German and Austrian border stations

Q2/2024			
7300034	DC		4/1
7310034	DCC	4)	4/1



In order to replace the M 131.1 series railcars, which were no longer up to date, the Czechoslovak State Railways purchased new twin-axle diesel railcars with the series designation M 152.0. Delivered in series from 1975 onwards, these vehicles were powered by a 155 kW six-cylinder in-line engine and reached a top speed of 80 km/h. 56 seats were available in the passenger compartment.

- **▶** Livery in original design
- ▶ With plug-in parts enclosed for representation of the closed front
- > With sound decoder in the railcar and function decoder in the trailer as well as switchable light and sound functions

Diesel railcar 841 205-8



Ep	VI
 	293
•••••••	PluX22
STIFE	R2
00	LED



Photomontage

In order to replace the outdated M 152.0 series railcars, the Czech State Railways purchased new diesel railcars of type RegioShuttle 1 from Stadler. The air-conditioned low-floor railcars set new standards in Czech regional transport starting in 2012. Two diesel engines with 265 kW each accelerate the railcar to a top speed of up to 120 km/h.

- ▶ Ideal for branch lines
- **▶** Elaborate interior fittings

Q4/2024				
7700003	DC		2/1	
7710003	DCC	4)	2/1	不





Diesel locomotive class 742





Ep	VI
 -	156
**********	PluX22
STIFE	R2
00,00	CZ
LED	



Photomontage

In the 1970s, the former Czechoslovak State Railways (CSD) was in great need of powerful diesel freight train locomotives for medium-weight shunting and line service. For this purpose, the lighter T 466.2 variant was derived from industrial locomotive type T 448. Starting in 1977, it was manufactured by CKD in Prague in nine construction series (with small differences in each case) with 494 units and was operated by with the CSD until 1986. In 1998, the series designation T 466.2 was changed to 742. Many locomotives are still in use today in freight transport for CD Cargo on Czech rails.

- ▶ Version from the 3rd series with ribbed driver's cab side wall
- ▶ Free view through the driver's cab
- **▶** Delicately crafted safety railings
- ▶ Wheelsets with low wheel flanges
- ▶ With switchable shunting light as well as individually switchable headlight or tail light and driver's cab lighting in digital mode

Q2/2024				
7300004	DC		4/1	
7310004	DCC	4)	4/1	
7320004	AC	4)	3/2	



Diesel-electric double locomotive D311.01











Photomontage

In 1941 and 1942, a total of four type D 311 double locomotives were put into service by the Deutsche Wehrmacht. The D 311.01 a/b, also known as "Walli", was used on the Crimean peninsula. Along with its sister engine, the D 311.02 a/b "Dora", it manoeuvred the largest railroad gun ever built. The locomotives D 311.03 and 04 were intended for use with the "Schwerer Gustav 2" gun, and were probably put into service in West Germany. The fifth and sixth double locomotives were ordered from Krupp, but ultimately could not be built due to war events.

- > Double locomotive formed by two units coupled together; both units fully equipped with a motor
- ▶ Frame trims with 8 sandboxes each
- **▶** With blackout lamps
- ▶ Digital versions with motor-powered fans
- ▶ Switchable driver's cab, driver's console and control box lighting as well as engine room lighting in digital mode

Q1/2024				
70113	DC		4/2	
70114	DCC	4	4/2	
78114	AC	4	4/2	



Diesel-electric double locomotive V 188 002







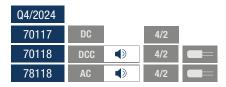




Photomontage

In 1941 and 1942, a total of four type D 311 double locomotives were put into service by the Deutsche Wehrmacht. They were constructed to haul heavy railroad guns. Two locomotives, the V 188 001 a/b and the V 188 002 a/b, were retained by the German Federal Railway following the war. A third locomotive was used to provide spare parts. These locomotives proved their worth in heavy freight train and shunting services, mainly on the Spessart Ramp. After damage to the generator, the V 188 001 was phased out in 1968. The V 188 002, later the 288 002, remained in operation in the Franconian region until 1972. Both machines were scrapped in 1973.

- ▶ Epoch Illa design in green livery with roof superstructure
- ▶ Double locomotive formed by two units coupled together; both units fully equipped with a motor
- ▶ Frame trims with 4 sandboxes each
- ▶ Digital versions with motor-powered fans
- Switchable driver's cab, driver's console and control box lighting as well as engine room lighting in digital mode

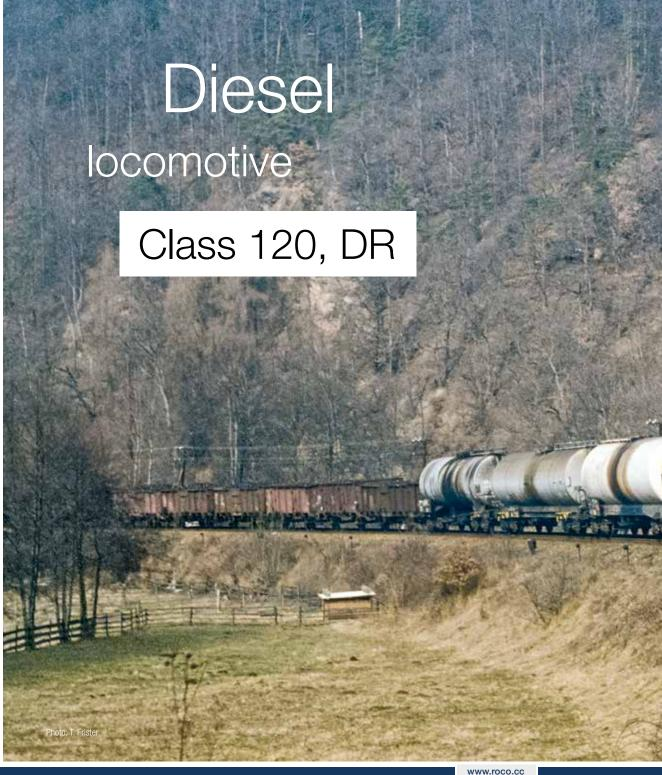


H(

n:

The former DR class 120 (still known as the V 200 until 1970) embodied the typical characteristics of Soviet locomotive construction like hardly any other vehicle on German rails. The vehicle body and construction were solid and robust, taking into account even the most extreme climatic conditions in some areas of the Soviet Union, but the main components were still as simple as possible to facilitate maintenance. However, thanks to the initial lack of sound insulation, operation of these engines was unmistakably noisy and, as could be clearly seen by the dark clouds of exhaust gas emanating from them, neither environmentally friendly nor fuel-efficient. The first engines were delivered without a sound absorber on the roof, which is why they guickly received the nicknames "Taigatrommel" or "Wumme". However, the term "Taigatrommel" was only used for the German locomotives; in the Czech Republic they were called "Sergej" and in Poland "Gagarin". Nevertheless, the 120/V200 played an essential role in the traction transformation of the railway company of the German Democratic Republic (DR). This is because the GDR government decided to push ahead with dieselisation in the mid-1960s, when electrification work to replace steam traction was found to be considerably lagging behind the ambitious plans due to a lack of materials.

According to the regulations within the CMEA (Council for Mutual Economic Assistance), diesel locomotives in the performance class of 2,000 hp and above were to be purchased from the Soviet Union and not produced in the country itself. In contrast to other neighbouring countries, the GDR took these requirements very seriously. In 1966, therefore, an order was placed for a first series of a locomotive type, the main components of which were derived from the Russian TE 3 large diesel locomotive, built since the 1950s. The supplier was the "October Revolution" locomotive factory in Lugansk, which was one of the largest factories in the Soviet Union with an output, at times, of over 1,000 locomotives per year. The first prototypes of the new M62 (the designation for the Hungarian version) appeared in 1964, and series deliveries to Hungary began in 1965 (MAV: 288, GySEV: 6) and Poland. One year later, engines were delivered to the railways in Czechoslovakia (625 locomotives). The GDR received its first V 200 at the end of 1966. By 1975, a total of 378 locomotives had been delivered to the DR. In addition to the countries mentioned, slightly modified M62s also went to Korea, Cuba, Mongolia and in large numbers to the USSR. Over a period of 30 years, a total of more than 7,000 locomotives were built and delivered as individual vehicles or assembled from several sections to form multiple locomotives.







In detail



Prototypical exhaust systems



Roof design with ladder




Delicate engraving of all details



Authentic multi-coloured replication of the machine room





Handle rails on the driver's cab doors made of metal



Detailed brake cylinder



Complete replication of the brake air lines



Free-standing shunting handle rails



Diesel locomotive class 120





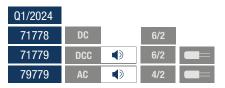




Photomontage

In order to accelerate the traction change, the railway company of the German Democratic Republic (Deutsche Reichsbahn) procured a total of 378 class V 200 (later class 120) locomotives from the Soviet Union from 1966 to 1975. Because the locomotives had no train heating in their ex works condition, they were mainly used in goods train transport. Later, noise dampers were supplemented to suppress the noise levels produced by the engines. Due to their loud engine noise, they were quickly given the nickname "Taigatrommel" (Taiga drum).

- \blacktriangleright For the first time with complete brake air lines including fully formed air tanks
- ▶ Particularly authentic reproduction of the bogies
- > Free-standing shunter's handle rails under the buffer
- ▶ With individually switchable headlight or tail light, driver's cab and engine room lighting installed in digital mode



Diesel locomotive V 100 144



Photomontage

The class V 100 was developed for passenger and freight train service and as a version for use in the DR shunting service. The maximum speed of this locomotive was 100 km/h with a power output of 1000 hp. It therefore quickly became a general-purpose locomotive and fitted neatly into the gap between the less powerful class V 60 and the more powerful class V 180.

- > For the first time with bell on front end
- ▶ Stationed at the Erfurt depot
- ▶ With individually switchable headlight or tail light in digital mode

Diesel locomotive 118 514-9



Q3/2024



Photomontage

 Q4/2024

 7300032
 DC
 4/1

 7310032
 DCC
 4)
 4/1

 7320032
 AC
 4)
 3/2

They were normal production locomotives, yet they were protected like a state treasure - the government locomotives of the GDR. The home depot of the three government locomotives was the Lichtenberg depot and this belonged to the Ostbahnhof depot as an Est (deployment centre) after 1970. What was not so well known is that there was another V180 / BR 118 in government service. The 118 514 was a reserve locomotive locomotive and served in various depots in the Berlin area and was only used as a government locomotive in emergencies. When one of the three main R-train locomotives had to stay in the RAW, the 118 514 was "detached" from normal scheduled service to the R-train brigade.

- ▶ Reserve locomotive for GDR government train
- ▶ Finely detailed model with many separately attached plug-in parts
- ▶ With rounded door section
- Individually switchable headlight or tail light, driver's cab lighting and engine room lighting in digital mode



Diesel locomotive 132 146-2



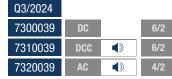
Ep	IV
 -	237
•••••••	PluX22
STIFE	R2
00	LED



Photomontage

The design of the 132 class was derived from experience with the 130 and 131 class. The DR purchased 709 of the optimised locomotives with electric heating from the Voroshilovgrad Locomotive Works in the Soviet Union.

- **▶ Version in delivery condition**
- ▶ Stationed at BD Cottbus, Cottbus depot
- ▶ With switchable shunting light and individually switchable headlight or tail light in digital mode





Diesel multiple unit 628 409-5



Ep	IV-V
	533
***********	PluX22
STIFE	R2
_	
	LED



Q1/2024					
7700005	DC		2/1	不	
7710005	DCC	4	2/1	不	
7720005	AC	4)	2/1	不	

Diesel railcar VT 121



Ер	VI
 	293
•••••••••••••••••••••••••••••••••••••••	PluX22
A1174	R2
00	LED



Photomontage

Q1/2024					
70188	DC		2/1		
70189	DCC	1	2/1	不	
78189	AC	◄ 》	2/1	不	

- ▶ Version with central buffer coupling
- **▶** Elaborately designed interior



Photomontage

As a further development of the class 628.2, a total of 304 class 628.4 diesel multiple units were put into service in Germany between 1992 and 1995. The 628.4 can be easily distinguished from all other 628s by the double-leaf swing-sliding doors in the middle of the multiple unit. The livery in what was then the updated product colours of mint turquoise, pastel turquoise and light grey gave the multiple units an attractive and modern appearance.

- > Finely-detailed representation of the wagon transitions
- > Separately applied windscreen wipers
- ➤ Switchable headlight or tail light, interior lighting, driver's cab lighting and train destination lighting in digital mode

Diesel railcar class 650



Ер	VI
 	293
	PluX22
A1174	R2
00	LED



Photomontage

Q1/2024					
70184	DC		2/1		
70185	DCC	•	2/1	不	

- **▶** Elaborately designed interior
- ▶ Ideal for branch line railways
- **▶** Digitally switchable light and sound functions

Diesel locomotive 218 341-6









Q3/2024 7300035 7310035



Photomontage

Since electric locomotive 101 013 already received paintwork with the "InterCity" design in 2022, it will also be followed by a diesel machine with designation 218 341. Both locomotives with their IC livery are unique items in the DB AG fleet.

- > Separately applied plug-in parts, in part using etching technology
- ▶ With switchable high beam and individually switchable headlight or tail light in digital mode

7320035 AC (1) 3/2 (1)

Diesel locomotive 218 435-6







Photomontage

- ▶ "bwegt" logos enclosed as decals
- ▶ Operating condition as of 2021 with new LED lighting: Tail light on the outer headlight positions
- ▶ Separately applied plug-in parts, in part using etching technology
- ▶ With switchable high beam and individually switchable headlight or tail light in digital mode

Q1/2024

7300044	DC		4/1	
7310044	DCC	4	4/1	
7320044	AC		3/2	

Diesel locomotive 2016 902-5



RAILADVENTURE

Ep	VI
-	221
************	PluX22
ATT 16	R2
00,	LED

Q3/2024 7300036

7310036 7320036



Photomontage

RailAdventure GmbH, with its headquarters in Munich, is the market leader for test and transfer runs of rail vehicles across all of Europe. The company possesses locomotives, coupling adapter wagons and braking wagons. In addition to various electric locomotives, RailAdventure also runs a Siemens EuroRunner diesel-electric locomotive for non-electrified lines with low axle loads.

- ▶ Exterior mirrors enclosed to portray folded and unfolded positions
- Separately attached handle rails, windscreen wipers and UIC sockets
- With switchable high beam and individually switchable headlight or tail light in digital mode

Diesel railcar class 650

DCC



Ер	VI
-	293
•••••••	PluX22
MIN	R2
000	LED



Photomontage

The SWEG is a transport company active in many parts of the Baden-Württemberg region and beyond. The RegioShuttle vehicle type is also widely used in local and regional transport. Some of these railcars were repainted in the "bwegt" design for the Baden-Württemberg region.

- ▶ Version in "bwegt" design
- **▶** Ideal for branch lines
- **▶** Elaborate interior fittings

Q2/2024					
7700006	DC		2/1		
7710006	DCC	4)	2/1	不	
7720006	AC	4	2/1	不	

139





Diesel locomotive A1AA1A 68050









Photomontage

80 locomotives of the series 68000 were constructed between 1963 and 1968 for the National French Railways (SCNF). Originally planned as a four-axle locomotive, the 68000 engine proved too heavy for four axles, and this excessive axle pressure led to them being retrofitted with three-axle bogies. To remedy the situation, a running axle with smaller wheels was installed in the centre of the bogie. The six-axle, diesel-electric locomotive had a service weight of 106 tonnes. With its 12-cylinder diesel motor and 1,660 kW performance, it can reach a top speed of 130 km/h.

In the original design, these locomotives had trim line applications to give them their unmistakeable appearance. They were used in heavy passenger and freight transport. Up until the 1980s, the 68000 could also be seen regularly in Germany, on its way to Kehl and Offenburg via Strasbourg. Further scheduled operations led from Metz to Trier, but also to Basel in Switzerland via Mulhouse.

- ▶ For the first time with PluX22 interface and LED headlight
- ▶ Original design with embossed trim lines and numbers
- **▶** Finely-detailed fan grille

Q1/2024				
70460	DC		6/2	
70461	DCC	4	6/2	
78461	AC	4)	4/2	

Roco





SNUF

□ □ 270

t≃1 40196

1 /0004





Q1/2024 6200004

2nd class express train coach



SNCI

Q1/2024

6200005

6200006 6200007



Photomontage

▶ Items 6200006, 6200007: Different running number

1st/2nd class express train coach with baggage compartment



Ep IV

270

40360

Q1/2024 6200008



Photomontage



▶ Finally back in the ROCO programme

Diesel locomotive CC 72130



SNCF

Ep	V-VI
 -	232
**********	PluX22
A1174	R3
000	LED



Photomontage

The CC 72000 was considered the most powerful diesel locomotive of the SNCF when it made its début in 1967. With its diesel-electric drive, the series could handle both high speeds and heavy loads. For over 40 years, the SNCF used the locomotives to pull express trains, for example between Lyon and Marseille or Paris and Basel, as well as heavy freight trains.

- ▶ In "En Voyage" design
- ▶ Many separately attached plug-in parts, some etched parts
- ▶ With switchable fan impellers in the digital designs
- ▶ Switchable headlight or tail light as well as driver's cab lighting in digital mode

Diesel locomotive M62 127



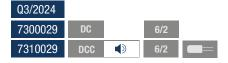




Photomontage



- ▶ Museum design
- ▶ For the first time with complete brake air lines including fully formed air tanks
- ▶ Particularly authentic reproduction of the bogies
- ▶ Free-standing shunter's handle rails under the buffer
- Individually switchable headlight or tail light, driver's cab and engine room lighting in digital mode





4 piece set: Express train coaches



Ер	IV-VI
-	1128
不	40420
r≥n	40196





- ▶ Historic museum coaches
- ➤ Suitable for diesel locomotive M62, items 7300029, 7310029





Digital railway slewing crane EDK 750





Ep	V-VI
-	234
STIFE	R2
LED	



Photomontage

Fully functional model of a 6-axle railway slewing crane with movable telescopic boom. The crane can travel independently or, once the gear coupling has been unlocked manually, as part of the train. The upper carriage can be rotated 360° with no end stop. All turning and lifting movements feature a soft start and stop mechanism. This means you can have lots of fun lifting bridges or laying switches and track yokes. The horizontal boom is suitable for working under overhead contact lines. The telescopic boom can be tilted and telescoped in any working position, even with a load attached to the crane's hook.

- ▶ Crane hook over multiple rope pulley can be raised and lowered
- ▶ Crane driver's cabin with switchable exterior lighting
- ▶ Work lamp switchable on telescopic boom
- ▶ Movable outrigger with loaded pedestals
- With onboard digital decoder and switchable light and sound functions













Diesel locomotive 761 102-3








Photomontage

The 761 102 Metrans was provided with a striking advertising design in the year 2023 to suit the slogan "Past, present, future". The grey front end represents the past, the yellow and red side the present and the other, blue front end the future. Attentive observers will notice that the original company logo which can still be seen on the other Metrans Hercules has been featured on the grey front end representing the past, whereas the blue front end representing the future bears the new logo.

- ▶ Model exclusively available at ROCO
- ▶ Elaborate anniversary design
- ▶ Exterior mirrors enclosed to portray folded and unfolded positions
- ▶ Separately attached handle rails, windscreen wipers and UIC sockets
- ▶ With switchable high beam and individually switchable headlight or tail light in digital mode
- ▶ In cooperation with RCICOIX DESIGN

Q2/2024				
7300049	DC		4/1	
7310049	DCC	4	4/1	
7320049	AC	4)	2/2	



Diesel locomotive 742 386-6



Ep	VI
 -	156
•••••••	PluX22
STIFE	R2
00	LED



Photomontage

- ▶ Modernised version with cladded radiator box
- ▶ Large upper headlight

ribbed driver's cab roof

▶ With switchable shunting light as well as individually switchable headlight or tail light and driver's cab lighting in digital mode

▶ Version of the 7th series with ribbed driver's cab side wall and

Q2/2024

7300017 7310017



n:

Diesel locomotive 2415



Ер	III
-	143
	PluX22
STIFE	R2
00000	NL

LED



Photomontage

From 1954, the first locomotives of the series 2400 were put into service on the Netherlands State Railways. In addition to several passenger trains, they mainly hauled freight trains and were used in shunting operations.

- **▶** Design in grey/blue livery
- ▶ With switchable shunting light and individually switchable headlight or tail light in digital mode

 Q1/2024

 7300007
 DC
 4/1

 7310007
 DCC
 ♣)
 4/1

 7320007
 AC
 ♣)
 2/2

Diesel locomotive 265







The Netherlands State Railways procured two-axle diesel shunting locomotives between 1934 and 1951. Due to the striking noise emitted by the exhaust pipe, these locomotives were known as "Sikken" or "Sik" – "goats" or "goat" – amongst railway personnel and enthusiasts.

In the 1970s, fifteen engines were equipped with cranes. After the original green livery, the yellow-grey colour scheme was applied later. These tireless little workhorses were in continuous service throughout the Netherlands.

- ▶ With crane
- ► Engine front end and gearbox block made from die-cast zinc, meaning increased service weight and high tractive force
- ▶ With switchable flashing light on driver's cab

72014	DCC	4	1/1	
78014	AC	4	1/1	





z21 start digital set: Diesel locomotive class 211 with crane train



IV

Contents:

1 Diesel locomotive class 211

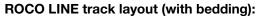
1 crane with protection wagon

1 crew wagon

1 z21 start

1 Z21 multiMAUS

1 plug-in power supply



12 curved tracks R2, 9 straight tracks G1, 1 straight track G½,

1 feeder track (G½)

Required space: approx. 215 x 100 cm



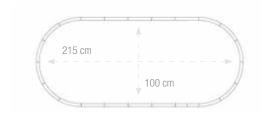
▶ Crane structure can be swivelled 360 degrees















z21 start digital set: Diesel locomotive class 2016 with express train



ÖBB

Ep VI

Contents:

- 1 Diesel locomotive class 2016
- 2 Eurofima coaches, length scale 1:100
- 1 z21 start
- 1 Z21 multiMAUS
- 1 plug-in power supply

ROCO LINE track layout (with bedding):

12 curved tracks R2, 9 straight tracks G1, 1 straight track $G\frac{1}{2}$, 1 feeder track $G\frac{1}{2}$)

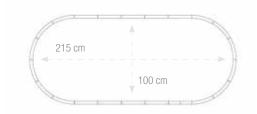
Required space: approx. 215 x 100 cm







Photomontage









Roco

Analogue set: Christmas train



Contents:

- 1 steam locomotive
- 1 hood roof passenger coach
- 1 medium-high side wagon
- 1 electronic manual regulator
- 1 plug-in power supply

ROCO LINE track layout (with bedding):

12 curved tracks R3, 1 straight track G½,

1 feeder track (G½)

Required space: approx. 110 x 100 cm

Merry Christmas – with the ROCO Christmas train

Childrens' eyes shining; memories of yesteryear — with the Christmas train from ROCO, your Christmas fairy tale comes true! This set includes a steam locomotive, a passenger coach and an open freight wagon with side walls ideal for loading. All the models are cleanly pained with flawless printing. An extensive sheet of stickers is included for creative designing fun with the family for easy personalisation of your train. The track oval in snowy look is perfect for driving your train around your Christmas tree at home.

- **▶** Reissue
- **▶ LED headlight**
- ▶ Passenger coach: With removable roof
- ▶ Goods wagon: With four individually-removable side walls
- > Sticker sheet enclosed
- ▶ Track oval in snowy look
- ▶ 1:45 scale models











Design proposal





2 piece set: Christmas train



Photomontage - design proposal

Q4/2024 6230001

- > Sticker sheet included for customisation
- ▶ Ideal supplement to ROCO Christmas train
- ▶ Models in 1:45 scale

Straight track G1 with bedding

Length 230 mm (standard length).

6 pcs/pkg.

The tracks are also available individually from model railway retailers/ROCO webshops.



Q4/2024 42500

- ▶ Ballast bed in snowy look
- ▶ Perfect for extending the track oval of the ROCO Christmas train



H0

State Railway steam locomotive in photographic lacquer



Sturdy machine for goods trains



Alpine train in EuroCity services



Through Switzerland in the EC



On the move in the GDR





Goods transport of the modern era



Italian right up to Brenner Pass



Power from the Taiga



With the diesel in front of the IC



Slovakian transfer







4 piece set: IC 515 "Hahnenkamm"







The following applies for the control cab coach:

- ▶ For the first time with LED headlight
- ▶ With decoder for head-/tail light switching
- ▶ With switchable driver's cab and interior lighting in digital mode
- ▶ Suitable additional wagon item 74348







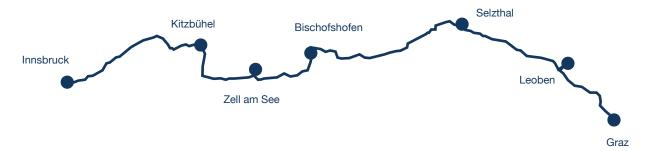




Ер	VI
 - -	303
4 ∼þ	40195
不	40420



Photomontage



Bmpz-I

- ▶ Supplementary coach for wagon set IC 515, item 74047
- ▶ Coach with printed train destination signs

Q3/2024 74348



n:

The rather mixed experiences with the standard coach III with the aluminium construction caused the Swiss Federal Railways, together with the wagon industry, to develop the standard coach IV (EW IV). The coaches have conceptual construction features of the Eurofima coaches. The coach body is produced as a welded steel lightweight construction.

The first air-conditioned 1st class standard coach IV were delivered in 1981, with the doors moved slightly outwards to create more space for the open-plan compartment. In 1983, the 2nd class coaches and prototype dining coaches were added. In total, 540 EW IV passenger coaches were built, of these 496 for the SBB. The Bern-Lötschberg-Simplon-Bahn (BLS), the Swiss Südostbahn (SOB) and the Bodensee-Toggenburg-Bahn (BT) railways procured coaches of the same construction. Over the course of time, the EW IV coaches for the above-mentioned private railway companies were replaced with the SBB's EW I, II and III coaches, as they were better suited to the operating conditions. Baggage coaches were never designed for the EW IV type; instead, EW II baggage coaches were adapted, and later used MC76 baggage coaches were purchased from the SCNF.

As long-distance trains became push-pull trains from the year 1996 onwards, the SBB procured 60 control cab coaches of the type IC Bt. In addition to the control cab coach, such Intercity push-pull trains consist of adapted intermediate EW IV coaches, former French baggage coaches and locomotives of the type Re 460. The design of the vehicle, featuring 62 seats, is based on the familiar Eurocity coach. The equipment also includes a wheelchair, pushchair and bicycle compartment, as well as a closed WC system with bioreactor. The front end shape and the driver's cab look very similar to the Re 460 locomotives, thus producing a homogeneous appearance.

The EW IV coaches and the associated control cab coaches and baggage coaches did not change a great deal in appearance over the course of time. The initially rather conservative-looking green/stone grey, green/cream and blue/cream colouration was replaced by a smart black/white livery. Travellers loved these coaches due to their generously-sized interiors with face-to-face seating, and the fact that they ran smoothly even at high speeds.

Apart from the lack of baggage coach, which was partially replaced by an EW-IV coach of the AS type, the EW-IV push-pull trains are still an essential part of SBB's long-distance traffic. With the "Livery 2025" design, which has been seen more and more since 2021, the coaches are ready for use for another 15 years or so.

The variants without modernised access doors, which do not yet have door buttons, will appear as models for the time being. IC Bt also appears in the new design. Together with the red stripe, the SBB symbol has been added to the front during modernisation, just like with other vehicles. These details in the model are reproduced in high quality.









2nd class control cab coach for EW IV push-pull trains







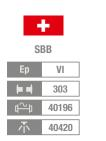


Photomontage

- ▶ With new handle rail, separately attached windscreen wipers and new, separately applied SBB logo
- ▶ With switchable high beam and driver's cab and interior lighting in digital mode



1st class passenger coach





Q2/2024

74474

74475

2nd class passenger coach





Valid for all models on this page:

- ▶ For the first time in new design with red doors as prototype design
- ▶ Items 74475, 74477: Different running number

74476

Q2/2024

2nd class passenger coach





Q2/2024



n:

In the GDR, everything was structured and organised. But then this happened: In 1976, the Czechoslovak State Railways could not accept delivery of the ordered Y/B 70 express train coaches for financial reasons. They were taken over by the DR without further ado. These coaches finally made it possible to introduce the city express service. Thanks to the construction boom, thousands of construction workers were flocking to Berlin week after week. The main mode of transport was the railway. From Monday to Friday, the new express trains drove between the most important GDR district cities and the capital in the morning and evening.

In the 1980s, production began on a side aisle compartment express train coach without air conditioning based on the UIC-Z specifications. Before the 26.4 m coaches could be produced, the transfer table between the halls first had to be converted, as it was only 19 m long and therefore too short. The vehicles, which were intended for use in city express trains, featured the typical city express paintwork with orange side stripes and a grey roof.

The $1^{\rm st}$ class coaches had 10 compartments. Each compartment had six single seats with arm-rests. Incidentally, the AB coach (seating coach with $1^{\rm st}$ and $2^{\rm nd}$ class) is derived from the 1st class version, meaning it has the same number of windows and the six $2^{\rm nd}$ class compartments are therefore larger than usual. The 2nd class coaches, on the other hand, had 11 compartments.

The wagons were equipped with Görlitz V bogies with block brakes for use at up to 140 km/h or with the GP 200 type (Görlitz/Prager joint development) for 200 km/h with disk brakes. Well over 1,000 coaches of several basic types were built.







In detail



Coaches with modified doors and door windows



1st class coach with continuous rain gutter



Free-standing handle rails





Detailed cradle emergency suspension



Buffer beam can be completely refitted



Prototypical bogies of type Görlitz V modified



1st class express train coach









Photomontage

Q3/2024 6200041 6200042

2nd class express train coach

Valid for all models on this page:

- ▶ "Städteexpress" livery
- ▶ For the first time side walls with continuous rain gutter
- ▶ Items 6200042, 6200044: Different running number



Ep	IV
 	303
4~	40196
不	40420



Dresden-Berlin-Dresden

Jugendobjekt

Jugendobjekt

Leipzig – Berlin – Leipzig

Jugendobjekt

Q3/2024 6200043 6200044

▶ New shape bogies of the type Görlitz V modified



3 piece set 1: Passenger train

DR

Ep	IV
-	453
↔	40196
不	944701







Valid for all models on this page:

▶ Suitable for the DR steam locomotive class 38, items 71381, 71382, 79382



3 piece set 2: Passenger train



Ер	IV
-	417
⇔	40196
不	944701



Bagtre



Baage



Photomontage





n:

After the double-decker coaches purchased by the German Federal Railway or Deutsche Bahn AG had passed the acid test, additional coaches were ordered. The double-decker coaches, which were popular among passengers, were needed to replace the outdated single-decker commuter train coaches. The entrances differ depending on where the trains are in service. A distinction is made between coaches with low-floor and high-floor entrances. They were also delivered in different designs (control cab coaches, intermediate coaches, class division). All double-decker coaches came from the Bombardier plant in Görlitz.

The 1997-2003 design double-decker coaches for a maximum speed of 160 km/h have been used in passenger service since 1998. They differ in the magnetic rail brake installed on the bogie. The striking rounded head shape had proven popular and was adopted from the predecessor trains. The technical equipment and the interiors were also revised. The interior is divided into two entrance areas, several passenger and multi-purpose compartments, a toilet, an equipment room, and a driver's cab at end 1 and a service compartment at end 2 of the control cab coach.

The DBpbzfa 765 and 766 and DABpbzfa 767 designs as well as the DBpza 780/781 and DABpza 785/786 designs for the intermediate coaches represent the modern completion of the development of the DB Regio control cab coaches. Their characteristic features are the larger number of side windows and the resulting narrower window bars. Since many customer wishes were taken into account when constructing the platform of the double-decker coaches, different designs can be found in different German states. In metronom trains, for example, a vending machine room was installed in the control cab coach, sometimes also in the intermediate coach with high-floor entrance. Due to the ever-increasing demand for bicycle spots, many double-decker coaches with low-floor entrances were converted with a multi-purpose area in the lower deck.

The coaches were delivered with traffic red paintwork on the coach body and light grey doors, which are crossed by light grey longitudinal stripes. The Dresden suburban railway coaches can be distinguished from other coaches by another grey strip between the ends and the entrance areas. The roof and the longitudinal girders are painted grey and the chassis black. The coaches are used in the greater Berlin, Frankfurt (Main), Cologne, Koblenz, Ludwigshafen, Nuremberg, Munich, Karlsruhe, Rostock and Stuttgart areas. The metronom double-decker trains are also made up of these coaches.



170 www.roco.cc



2 piece set: Double-decker coaches









- ▶ Control cab coach with digitally switchable headlight, tail light and high beam, driver's cab lighting and train destination display
- ▶ Design as S3 train of the Dresden suburban railways

Q1/2024

6200066 6220066







In detail



Elaborately fitted buffer beam



Fan grilles in perforated look with air conditioning system and compressor behind it



Bogies with extensive details



Separately inserted tail lights

www.roco.cc



Double-decker coach



Ер	VI
 - -	308



Q2/2024 6200103 6220103 6200104 6220104

Photomontage DBpz

Electric locomotive ME146-12





Q3/2024 7500037 7510037 7520037

- ▶ Items 6200103, 6220103: Train destination: München Hbf
- ▶ Items 6200104, 6220104: Train destination: Hof Hbf



Since 2003, metronom has been connecting the northern part of Lower Saxony, Hamburg and Bremen with its yellow and blue double-decker trains drawn by locomotives. metronom Eisenbahngesellschaft mbH is a railway company not owned by the federal German government based in Uelzen (Lower Saxony). The company operates five local passenger transport lines under the metronom brand on 390 kilometres of track.

The ME 146-12 comes from the second delivery series of eight TRAXX type P160 AC2 locomotives built in 2005, which is based on the crash-optimised locomotive body of DB class 185.2.

- > Finely detailed design with many separately attached plug-in parts
- ▶ With switchable high beam and individually switchable headlight or tail light in digital mode

3 piece set: Double-decker coaches





Ep	VI
A A	
	929
**********	PluX22
∞ ,••	LED

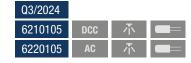






DBpza Photomontage

- ▶ Control cab coach with digitally switchable headlight, tail light and high beam, driver's cab lighting and train destination display
- ➤ All coaches with LED interior lighting perfectly adapted to the model for optimal illumination









2 piece set: Double-decker coaches








▶ All coaches with LED interior lighting perfectly adapted to the model for optimal illumination





Double-decker coach







- ▶ Coach with LED interior lighting perfectly adapted to the model for optimal illumination
- ▶ Ideal supplement to the sets items 6210105, 6200106









DB began developing control cab coaches for long-distance traffic in the early 1990s. The aim was to shorten turnaround times in terminus stations, as had been the practice in regional transport for years. With their ability to reach a maximum speed of 200 km/h, they were initially intended for InterRegio trains.

The 75 control cab coaches were built by converting passenger coaches from the Halberstadt production site. The frame was taken from the Bom 281 coach and modified at the end 2 so that the new control head could be fitted. This consists of a steel structure with a glass fibre-reinforced plastic hood. The coach body, roof, drive, interior fittings and technology were rebuilt. This resulted in the Bimdzf 296 and Bpmbdzf 297 designs.

After delivery of the first two series, PFA Weiden began production of twelve pressurized IC control cab coaches. These coaches are designated Bpmbdzf 297.3 to distinguish them from the "conventional" type. The only thing these coaches have in common with the "old" control cab coaches is their original construction and the design of the driver's cab.

Compared to the non-pressurized version, the head of the control cab coach is designed as a self-supporting GRP sandwich head and can be identified by the slanted attachment edge on the coach body. This control cab coach is also characterised by the pressure-tight SIG coach passage point. These control cab coaches were first used beginning in May 1999 on the Hamburg – Berlin – Leipzig – Nuremberg – Munich IC line. After the first redesign in 2002/2003, the model number was changed from 297.3 to 296.3. At that time, the vehicles received a passenger information system and digital train destination displays on the exterior.

In the summer of 2012, DB AG announced the overhaul of around 770 of the total of 1,500 IC coaches still in service under the name "ICmod". This work was done at the Neumünster and Kassel plants starting in 2012, on the control cab coaches as well. As part of the renovation, the vehicles were completely gutted and, in addition to the installation of new seats, necessary technical work was also carried out.

After the conversion, the control cab coach's vehicle number was retained, but its designation became Bpmmbdzf 286.3. The additional "m" in the designation stands for modernisation, i.e. ICmod. This version of all these coaches are still in IC/EC service.



IC control cab coach "IC 2310"











- ▶ In actual inscriptions
- ▶ Elaborate, multicoloured interior fittings
- ▶ In digital mode with switchable high beam as well as driver's cab and control panel lighting



Q1/2024 6210001 DCC

In detail



Free-standing windscreen wipers



Separately attached WLAN aerials



Free-standing replication of bicycle rack





Detailed replication of the buffer beam



Elaborate interior design



Comprehensive attachment of bogies



Harmonious engravings



Operating condition with rubber bulge transition

3 piece set 1: "IC 2310"



Ep	VI
 	909
₽	40196
不	40420



Bpmmbdz

Valid for all models on this page:

- ▶ 1st class coach with rubber bulge transitions for the first time
- ▶ With separately attached WiFi antennas
- ▶ All coaches in actual inscriptions



4 piece set 2: "IC 2310"



DB AG

Ер	VI
-	1212
҈	40196
不	40420



ARkimmbz





Photomontage







Photomontage

Q1/2024 6200020



3 piece set: Passenger coaches



Ер	III
-	427
1 ∼	6560
不	6469







Photomontage

Q4/2024 6200059

▶ Operation condition 1956



Dining coach



PKP

Ер	IV-V
	303
₽	40196
不	40420



- ► Factory paint with yellow WARS logo
- ▶ With the prototypical modified front ends and entrance area of the Bautzen type; prototypical roof

Q3/2024

6200060

Sleeper



PKP

Ep	IV-V
(m m)	282
	40196
ч	40130
不	40420



▶ Operating condition 1989–90

▶ Use in international night train transport

Q3/2024

6200061

Sleeper



PKP

Ep	V
H	282
₽	40196
不	40420

WLABd

➤ Operating condition 1990–91

▶ Use in international night train transport

Q3/2024 6200062



Photomontage

182 www.roco.cc



HO

Covered goods wagon "BahnExpress"





3 piece set: Sawdust wagons





▶ In 1980s operating condition, an ideal supplement for all ÖBB locomotives

Q1/2024 6600055

3 piece set: Self-unloading wagons



O I	00
Ер	IV-V
 	495
\sim	40183



▶ Ideal for building block trains



Stake wagon



VI
229
40196



Thotomontago

Q1/2024 77685 ▶ With authentic timber load

Swivel roof wagon double unit



Ep	V-VI
-	222
₄∼р	40196



> Both wagons rigidly connected via a detachable drawbar



Dust silo wagon



Ер	VI
	219
4 ∼p	40196
<u>ф</u>	40196



Photomontage

▶ Finely detailed model with many separately attached plug-in parts

Q1/2024 6600052

Covered goods wagon



Ep	VI
(= =)	249
1 ~h	40183



Q1/2024 77800

Container carrier wagon








Q3/2024 6600077

- ▶ Wagon made from die-cast metal
- ▶ Loaded with tank containers of the TWS Tankcontainer-Leasing

Articulated double-pocket wagon T3000e





- ▶ Wagon made from die-cast metal
- ▶ Loaded with two Rail Cargo Group 45' swap bodies



3 piece set: Tank wagons







- ▶ Fine, free-standing handle rails
- ▶ Filigree walkway grids in perforated design

Telescopic hood wagon



▶ With authorisation of NMBS Train World



3 piece set: Self-unloading wagons



HOLCIM

Ep	V-VI
(- -	432
r∠n	40196







Photomontag



- ▶ Featuring repair patches
- ▶ Ideal for building block trains

Container carrier wagon



SBB

Ep	VI
F =	226
u~h	40196

Q1/2024

77346



► Wagon made from die-cast metal

► Loaded with two tank containers of forwarding company Bertschi

2 piece set: Silo wagons



HOLCIM

	VI	Ep
	311	-
)	40179	⇔





Photomontage

Q1/2024 6600051 ▶ For the first time with new "Holcim" logo



Pocket wagon T5





Ep	VI
	230
1 ~	40178



Sdgnss/T5 Photomontage

- ▶ Fully-equipped model
- ▶ Wagon made from die-cast metal
- ▶ Loaded with a trailer from the Schöni forwarding company
- ▶ Detailed information on the new T5 can be found on pages 196-199







3 piece set: Tank wagons



Ер	VI
-	585
$rac{\sim}{100}$	40179







Photomontage

Q4/2024 6600091

- **▶** With different logos
- ▶ Finely-detailed models with many separately attached plug-in parts

Sliding tarpaulin wagon







- ▶ Rental wagon from VTG, deployed for SBB Cargo
- ▶ Finely-detailed design



189

Goods train guard wagon







Open goods wagon



ČSD

000	
Ер	IV
 	161
₽	40183



▶ Ideal for building block trains



Covered goods wagon



ČSD

Ер	IV
-	107
↔	40196





Open goods wagon



ČSD

Ер	IV
+	124
₽	6560



▶ With brakeman's cab



190 www.roco.cc



3 piece set: Swivel roof wagons









▶ Fine treads, ladders and platform railings

Q2/2024 6600078

Sliding-wall wagon






Finely-detailed front and side walls

▶ Separately applied handles and operating rods

Q3/2024 6600095

Car transport wagon





▶ Ideal supplement to the Eurofima wagon set, item 6200002



HO

3 piece set: Open goods wagons









Ommru

Photomontage

Q3/2024 6600102

▶ Suitable for diesel locomotive D311,items 70113, 70114, 78114

3 piece set: Stake wagons









Photomontage

Q1/2024 6600041

- ▶ One wagon with rod buffers
- ▶ Two wagons with spoked wheelsets

Covered goods wagon









2 piece set: Open goods wagons

Ommr 33



Ер	III
 - -	232
п ~ h	6560





3 piece set: Open goods wagons



Ер	III
-	345
₽	40183







▶ One wagon with handbrake



▶ Two wagons with plain bearing, one wagon with roller bearing

Car transport wagon







Laekks 543

Double carrying wagon unit



Ep	IV
-	208
d∼þ	40196



Q1/2024 76456

Q1/2024 6600053 ▶ Loaded with Efkr containers of the company "Birkel"

2 piece set: Swivel roof wagons







- ▶ Typical for goods trains from Epoch IV
- ▶ Suitable for moisture-sensitive bulk goods such as grain

Q4/2024 77036

3 piece set: Swivel roof wagons









▶ With different "Quarzwerke" imprints

Q2/2024 77052

3 piece set: Heavy-duty wagons









Photomontage

Q3/2024 76002

▶ Loaded with coils

3 piece set: Open goods wagons









Photomonta

Q4/2024 6600103

Material coach







4 piece set: Car transport







Photomontage

- ▶ With typical pressed sheet metal doors and round buffers
- Use: Transport of scrap metal, wood, used tyres and similar goods





▶ Ideal for building block trains

- ▶ Finely-detailed model with many plug-in parts
- ▶ Length over buffer per wagon unit 315 mm







As early as the beginning of the 1970s, the first pocket wagons were built and procured by several European railway administrations. Over time, these were adapted and further

developed to meet the constantly increasing requirements.

Versatility and flexibility are the key features of the T5 pocket wagon. It is used to transport mega-trailers and conventional semi-trailers with an internal height of between 2.55 and 3.0 metres. The length over buffer is 20,000 mm. For flexible use in combined transport, the pocket wagons feature folding latches with ISO pins on the longitudinal girder so that containers and swap bodies up to 45' can also be accommodated. Loading of 30' containers is also possible with this wagon type. The use of the T5 pocket wagon thus increases the flexibility of the train compositions and offers clear advantages in terms of availability for different loading units.

The pocket wagons are equipped with external longitudinal girders so that the so-called pockets, in which the wheels of the semi-trailers are deposited, have the smallest possible distance to the upper edge of the rail. This is necessary for compliance with the railway clearance gauge regulations. On the wagons there is a height-adjustable support frame in which the king pin of the semi-trailer is fixed. This has made the T5 an indispensable component for combined transport.



Pocket wagon T5



Ер	VI
(- -	230
\sim	40178



Sdgnss/T5 Photomontage

Q3/2024 6600067

- ▶ Fully-equipped model
- ▶ Wagon made from die-cast metal
- ▶ Loaded with two tank containers from the Bertschi forwarding company

Pocket wagon T5



Ep	VI
-	230
r∼n	40178



Sdgnss/T5 Photomontage

Q3/2024 6600063

- **▶** Fully-equipped model
- ▶ Wagon made from die-cast metal
- ▶ Loaded with a trailer from the LKW Walter forwarding company

n

198

In detail



Moveable folding bar for container transport



Perforated area on the support frame

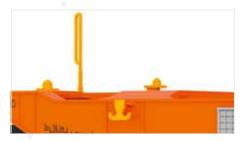


Multi-part support frame



Model fully equipped according to the load type





Separately attached rope anchor hook



Replication of handle rails and steps



Authentic tub area

HC

Articulated double-pocket wagon T3000e





▶ Wagon made from die-cast metal

▶ Loaded with four "DHL" swap bodies

Q2/2024 6600057

Articulated double-pocket wagon T3000e






▶ Wagon made from die-cast metal

► Loaded with two truck trailers of the forwarding company Intercombi Logistics

Q2/2024 6600035

Articulated double-pocket wagon T3000e





- ➤ Wagon made from die-cast metal
- ▶ Loaded with two 20' containers and one 45' container

Q2/2024 6600036

www.roco.cc



Articulated double-pocket wagon T3000e

TX LO	GISTIK
Ер	VI
+	393
$\stackrel{\sim}{\leftarrow}$	40178



- ▶ Wagon made from die-cast metal
- ► Loaded with two truck trailers of the forwarding company DSV

Q2/2024 6600034

Container carrier wagon





- ▶ Wagon made from die-cast metal
- ▶ Loaded with two 20' containers

Q1/2024 77345

Sliding-wall wagon





▶ Separately applied handles and operating rods

Q1/2024 76487

20

2 piece set: Tank wagons







- **▶** New running numbers
- ▶ Wagons for the "DHL Kerosin Express"

Q1/2024 76024

2 piece set: Tank wagons







Q1/2024 76025

2 piece set: Tank wagons







Photomontage

Q2/2024 77463

202



Covered goods wagon





Q2/2024 76602

Covered goods wagon





Q4/2024 6600097

2 piece set: Rolling roof wagons





Q3/2024 6600082

Covered goods wagon





Q2/2024 76604

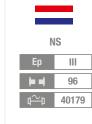
Sliding-wall wagon





Q1/2024 77492

Covered goods wagon







▶ Featuring repair patches

2 piece set: Mail wagons








Q2/2024 6600074

Sliding-wall wagon







Pressurised gas tank wagon



rail

Photomontage

Q4/2024 6600086

Tank wagon "Natronchemie"








Gravel wagon



Q1/2024 6600070

Sliding tarpaulin wagon







Articulated double-pocket wagon






- ▶ Wagon made from die-cast metal
- ▶ Loaded with two truck trailers of the forwarding company Hofman
- ▶ With separate plug-in folding bars

Q2/2024 6600072

Covered goods wagon





Q2/2024 6600059




Rail transport wagon



Q3/2024 6600060

▶ Loaded with rail profiles


Tank wagon





Q1/2024 6600017

Container carrier wagon






Q1/2024

- ▶ Wagon made from die-cast metal
- ▶ Loaded with two tank containers of forwarders "Van den Bosch"

77347

3 piece set: Open goods wagons






Q4/2024 6600100

▶ With new PKP Cargo logo

2 piece set: Open goods wagons





Q1/2024 6600058

Sliding-wall wagon double unit



2 piece set: Stake wagons





Photomontage

HC

Tank wagon



CFR

Еp	VI
-	195
ӷ	40179



Sliding-wall wagon



GREEN CARGO

Ер	VI
F =	267
4	40196



04/2024 6600090



Sliding tarpaulin wagon



ŽSSK CARGO

Ep	VI
 	229
₽	40196



3 piece set: Open goods wagons



BUDAMAR







Photomontage

Q1/2024 6600050

▶ Usage: For the transportation of weather-sensitive goods



- ▶ Ideal for building block trains
- ▶ Free-standing handle rails





Steam locomotive 399.01



Ер	IV-V
 	134
::::::	PluX16
ATTA	261 mm



- ▶ Operating condition: 1990s at the Pinzgauer Lokalbahn
- ▶ Special series "Pinzgauer Lokalbahn"
- ▶ With colour-contrasting boiler rings

Zell am See

Q1/2024				
7140001	DC		4/1	
7150001	DCC	•	4/1	

3 piece set: Narrow-gauge passenger coaches



Ер	IV-V
 	276







Photomontage

- ▶ One coach with sliding windows
 - ▶ Special series "Pinzgauer Lokalbahn"
 - ▶ Suitable for steam locomotive class 399, items 7140001, 7150001

Q1/2024 6240001

www.roco.cc

Krimml





2 piece set: Bicycle transport wagons



Ep	IV				
-	256				





Photomontage

- ▶ Finely-detailed design with brakeman's cab
- **▶** Moveable sliding doors
- ▶ Special series "Pinzgauer Lokalbahn"







5 piece train set: Diesel locomotive 2095 005-1 with mixed train



Ep	V
 	596
**********	PluX22
STITE	200 mm
000	LED



 Q4/2024

 5540001
 DC
 4/1

 5550001
 DCC
 4/1

- ▶ Typical train replication of a freight train with passenger transport as it embodied narrow gauge railways in Austria for many years
- ▶ Locomotive with "Waidhofen an der Ybbs" coat of arms
- ▶ Ribbed wagon with computer number





Electric locomotive E10 "Ötscherbär"



Ep	VI
 -	127
*******	Next18
A1174.	261 mm
0000	LED



Photomontage

update

- ▶ For the first time with Next18 interface
- ▶ Separately applied windscreen wipers



Q4/2024		
7540002	DC	6/0
7550002	DCC D	6/0

3 piece set: Passenger train "Ötscherbär"



Ер	VI
(= a)	465





Photomontage

- ▶ One coach in "Bärenland" design
- ▶ Separately attached handle rails



Item	Page	71386	28	77052	194	6200004	142	6200066	172	6600061	186
42500	153	71393	6	77345	155/201	6200005	142	6200103	173	6600063	199
70035	12	71394	6	77346	155/187	6200006	142	6200104	173	6600065	188
70036	12	71778	133/155	77347	207	6200007	142	6200106	175	6600067	199
70043	8	71779	133	77463	202	6200008	142	6200107	175	6600068	118
70044	8	71924	53	77492	204	6200009	169	6210001	178	6600069	118
70057	112	71925	53	77685	184	6200010	169	6210105	174	6600070	205
70058	112	72014	148	77800	185	6200019	155/180	6220001	178	6600071	184
70064	99/155	73110	13/154	78014	148	6200020	155/180	6220066	172	6600072	206
70065	99	73111	13	78044	8	6200026	43	6220103	173	6600073	12
70107	33	74047	154/157	78058	112	6200027	43	6220104	173	6600074	205
70108	33	74348	159	78065	99	6200031	144	6220105	174	6600075	154/193
70113	128	74474	154/163	78108	33	6200032	67	6220106	175	6600077	155/185
70114	128	74475	154/163	78114	128	6200033	67	6220107	175	6600078	155/191
70117	129	74476	154/163	78118	129	6200034	92	6230001	153	6600081	205
70118	129	74477	154/163	78189	136	6200035	93	6240001	210	6600082	204
70184	137	74478	162	78337	68	6200036	11	6240002	215	6600084	155/190
70185	137	74479	162	78408	80	6200037	11	6600001	208	6600085	206
70188	136	76002	194	78461	141	6200038	16	6600004	155/190	6600086	205
70189	136	76022	185	78465	106	6200039	16	6600017	207	6600087	208
70251	14	76024	202	78469	97	6200041	154/167	6600033	186	6600089	155/189
70252	14	76025	202	78496	48	6200042	154/167	6600034	155/201	6600090	208
70336	68	76289	154/193	79111	13	6200043	154/167	6600035	200	6600091	189
70337	68	76315	195	79380	14	6200044	154/167	6600036	155/200	6600094	205
70407	80	76323	190	79386	28	6200049	109	6600038	154/192	6600095	155/191
70408	80	76456	193	79394	6	6200050	7	6600041	154/192	6600096	207
70460	141	76487	201	79779	133	6200051	87	6600050	155/208	6600097	204
70461	141	76555	191	79925	53	6200052	88	6600051	187	6600098	203
70464	106/155	76602	204	5100003	152	6200053	89	6600052	185	6600099	207
70465	106	76603	190	5110004	150	6200055	28	6600053	193	6600100	207
70468	97	76604	204	5110005	151	6200056	27	6600054	186	6600101	35
70469	97	76844	204	5500004	51	6200057	27	6600055	184	6600102	192
70495	48	77030	81	5510004	51	6200058	34	6600056	184	6600103	155/195
70496	48	77031	83	5520004	51	6200059	181	6600057	200	6640003	212
71379	14	77033	187	5540001	213	6200060	182	6600058	207	7100003	29
71380	14	77036	194	5550001	213	6200061	182	6600059	206	7100004	23
71385	28	77049	195	6200002	71	6200062	182	6600060	206	7100005	10

216 www.roco.cc



7100006	20	7310004	127	7500016	102	7500078	78	7510059	97	7520052	94
7100009	23	7310007	148	7500017	91	7500082	74	7510063	118	7520053	105
7100010	17/154	7310014	123	7500023	42	7500089	108	7510064	86	7520054	37
7100011	26	7310017	147	7500027	58	7500090	59/154	7510067	96	7520056	94
7110003	29	7310026	122	7500028	68	7500138	58	7510068	110	7520057	100
7110004	23	7310027	143	7500031	66	7510008	108	7510070	60	7520059	97
7110005	10	7310028	122	7500032	45	7510012	71	7510072	44	7520063	118
7110006	20	7310029	143	7500033	62	7510015	96	7510074	100	7520064	86
7110009	23	7310031	120	7500034	53	7510016	102	7510078	78	7520067	96
7110010	17	7310032	134	7500035	60	7510017	91	7510082	74	7520068	110
7110011	26	7310033	134	7500037	173	7510023	42	7510089	108	7520070	60
7120004	23	7310034	124	7500038	62	7510027	58	7510090	59	7520072	44
7120006	20	7310035	138	7500039	103	7510028	68	7510138	58	7520074	100
7120009	23	7310036	139	7500040	99	7510031	66	7520008	108	7520078	78
7120010	17	7310037	121	7500041	75	7510032	45	7520012	71	7520082	74
7120011	26	7310038	120	7500042	45	7510033	62	7520015	96	7520089	108
7140001	210	7310039	135	7500043	104	7510034	53	7520016	102	7520090	59
7150001	210	7310040	123	7500044	44/154	7510035	60	7520017	91	7520138	58
7300004	127	7310044	138	7500045	70	7510037	173	7520023	42	7540002	215
7300007	148	7310049	146	7500046	104	7510038	62	7520027	58	7550002	215
7300014	123	7310067	145	7500047	39	7510039	103	7520028	68	7700003	125
7300017	147/155	7320004	127	7500048	116	7510040	99	7520031	66	7700005	136
7300026	122	7320007	148	7500051	109	7510041	75	7520032	45	7700006	139
7300027	143	7320027	143	7500052	94/154	7510042	45	7520033	62	7700007	57
7300028	122	7320031	120	7500053	105	7510043	104	7520034	53	7700009	110
7300029	143	7320032	134	7500054	37	7510044	44	7520035	60	7700010	124
7300032	134	7320033	134	7500056	94	7510045	70	7520037	173	7710003	125
7300033	134	7320035	138	7500057	100	7510046	104	7520038	62	7710005	136
7300034	124	7320036	139	7500058	106	7510047	39	7520039	103	7710006	139
7300035	138/155	7320037	121	7500059	97	7510048	116	7520040	99	7710007	57
7300036	139	7320038	120	7500063	118	7510051	109	7520041	75	7710009	110
7300037	121	7320039	135	7500064	86	7510052	94	7520042	45	7710010	124
7300038	120	7320044	138	7500067	96	7510053	105	7520044	44	7720005	136
7300039	135	7320049	146	7500068	110	7510054	37	7520045	70	7720006	139
7300040	123	7500008	108	7500070	60	7510056	94	7520047	39	7720007	57
7300044	138	7500012	71	7500072	44	7510057	100	7520048	116	7720009	110
7300049	146	7500015	96	7500074	100	7510058	106	7520051	109		



Published by:

Modelleisenbahn GmbH Plainbachstraße 4, 5101 Bergheim; Austria www.roco.cc

Photo credits:

Modelleisenbahn GmbH, M. Zirn, S. Zenzmaier, M. Huber, H. Gogg as well as the photographers indicated in the pictures.

Printing and processing:

Ferdinand Berger & Söhne GmbH, Wiener Straße 80, 3580 Horn; Austria

Copyright:

© 2024 Modelleisenbahn GmbH. All rights reserved.

This catalogue including all its components such as data or images are protected by copyright law. Any use beyond the narrow confines of the copyright law without the consent of the Modelleisenbahn GmbH is prohibited and liable to prosecution. This applies in particular to reproductions, translations, archiving on microfilm and the use and further processing in any electronic systems. The copying of the trade descriptions, trade brands, trade names or company names and other characteristics in this catalogue does not justify the assumption that those can be used by everbody free of charge. It can rather be that they are registered trademarks or characteristics otherwise protected by law, even if these are not specifically marked up as such.

® Registered trademarks: ROCO, FLEISCHMANN, FLÜSTERSCHLEIFER, ROCO LINE, GEOLINE, Z21, multiMAUS, smart RAIL

Trademark owner: Modelleisenbahn GmbH, Plainbachstrasse 4, 5101 Bergheim; Austria

Article 10, 10a Trademark Protection Act (Gem. §§ 10, 10a MarkenSchG) entitles the trademark owner to prevent all third parties, who do not have his consent, from using in the course of trade the registered trademarks mentioned above.

Liability:

The Modelleisenbahn GmbH strives to provide the content of this catalogue with the highest quality. Despite of our best effort and the best possible care, the Modelleisenbahn is not liable and gives no warranty for the accuracy, the up-to-dateness of completeness of the contents and the information given in this catalogue. For eventual damages of material or immaterial nature that result from the use, the non-use or the withholding of faulty or incomplete information in this catalogue — as far as it is not founded in demonstrable intent and gross negligence on behalf of the Modelleisenbahn GmbH — no guarantee or liability can be accepted. The Modelleisenbahn GmbH reserves the right to update the contents of the catalogue as well as the technical specifications of the contained products at any time.

Many models shown on the illustrations are photomontages and CAD drawings. The final and delivered version of the models may therefore differ from the depicted illustrations. Electrical and mechanical data and dimensions may vary. Products from the series production may differ in detail from the depicted models. It may be possible that the depicted or described products in the catalogue are not available in your country. Availability and delivery options of the illustrated products are subject to change.

218 www.roco.cc



Country code



Epochs

Ер	I	Epoch I: approx. 1870 – 1920
Ер	II	Epoch II: approx. 1920 – 194
Ер	III	Epoch III: approx. 1945 – 196
Ер	IV	Epoch IV: approx. 1968 – 199
Ер	V	Epoch V: 1994 – 2006
Ер	VI	Epoch VI: since 2007

Tracks

R2	R2 curved track 30° , $r = 358$ mm
R3	R3 curved track 30°, r = 419,6 mm
R4	R4 curved track 30°, r = 481,2 mm
R5	R5 curved track 30°, r = 542,8 mm
R6	R6 curved track 30°, r = 604,4 mm

Railway administrations

•	
K.K.St.B.	Imperial Royal State Railways
ввö, öвв	Austrian Federal Railways
SNCB	National Railway Company of Belgium
SBB	Swiss Federal Railways
K.P.E.V.	Royal Prussian Railway
K.Bay.Sts.B	Royal Bavarian State Railways
DWM	German Wehrmacht (1935-1945)
DRG	German State Railway Company (until 1937)
DRB	German State Railway (1937-1949)
DR	German State Railway
DB	German Federal Railways (1951-1993)
DB AG	German Railways AG (since 1.1.1994)
DSB	Danish State Railways
RENFE	Spanish Railways
SNCF	National French Railways
MÁV	Hungarian State Railways
FS	Italian State Railways

FS	Italian State Railways
NSB	Norwegian State Railways
SS, NS	Dutch State Railways
PKP	Polish State Railways
SJ	Swedish State Railways
*	5 : 5 ::

RŽD	Russian Railways
ČSD	Czechoslovak State Railways (1919-1992)
ČD	Czech Railways

ŽSR	Railways of the Slovak Republic (1993-2004
ŽSSK	Railways of the Slovak Republic (since 2005)

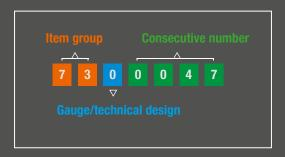
CFL Luxembourg National Railways
SŽ Slovenian Railways

SŽD Railways of Soviet Russia

Explanation of symbols

0000000	Item number
Q1-4/2024	Release: 1st-4th quarter of the relevant year
Ep III	Epoch
⊨ ■ 187	Overall length
DC	Direct current (without decoder)
DCC	Direct current (Digital version ex-works with decoder)
DCC 🜓	Direct current (Digital version ex-works with sound decoder)
AC	Alternating current (Digital version ex-works with decoder)
AC ◀D	Alternating current (Digital version ex-works with sound decoder)
5/2	Drive on X-axles / X-axles have traction tyres
	Cardan shaft drive in the tender of the locomotive
00,00	White head lights changeover or white-red head light changeover
°°, ∘• CH	Head light changeover according to the original model (e.g. Swiss)
LED 🕝	LED illumination / Electric illumination (light bulbs)
····· WIRE	6-pole wire connector for the decoder
NEM 651	6-pole interface NEM 651
NEM 652	8-pole interface NEM 652
PluX16	Interface PluX16
PluX22	Interface PluX22
Next18	Interface Next18
R2	Minimum drivable radius
	Buffer capacitor
不 不 6	Interior lighting / Interior lighting retrofit kit
վ <u>~</u> ի <u>6560</u>	AC wheel set
C —	Digital shunting coupling
1	Dynamic steam from the chimney
£ 10 £ 11	Steam generator ("Seuthe" No. 10 or No. 11)
Zzi Cab	Z21 driver's cab available

New item number system



Item groups in detail

- 1 0 Electronics
- 4 0 Accessories
- 5 1 Start Set
- 5 3 Start Set "Premium"
- 5 5 Trainset
- 5 7 Trainset "Premium"
- 6 1 Passenger coaches Start
- 6 2 Passenger coaches
- 6 5 Goods wagons Start
- 6 Goods wagons
- 7 1 Steam locomotives
- 7 3 Diesel locomotives
- 7 5 Electric locomotives
- 7 7 Railcars

Gauge/technical design in detail

- 0 H0: DC; 0e
- 1 H0: DCC, DCC Sound
- 2 H0: AC
- **3** 0e
- 4 H0e: DC
- 5 H0e: DCC, DCC Sound
- 8 TT: DC
- 9 TT: DCC, DCC Sound

Roco

Modelleisenbahn GmbH Plainbachstraße 4 5101 Bergheim • Austria www.roco.cc

Your ROCO retailer

80824

